UNIVERSITY OF SOUTHERN INDIANA













The 1996 Senior Class



Baseball 1996



1996 USI BASEBALL SCHEDULE

MARCH

| SUN. | MON. | TUE. | WED. | THU. | FRI. | SAT. |
|-------------------------------------|-------------------------|---------------------------------|---------------------------------------|------------------------------------|---------------------------|---|
| | | | | | 1 IUPUI 1 p.m. (DH) | 2 |
| 3 | 4 | 5 | 6 | 7 | 8 | 9 |
| West Georgia 1 p.m. (DH) | West Georgia 12 Noon | USC-Aiken 11 a.m. | Augusta 1 p.m. USC-Aiken 6 p.m. | Augusta 1 p.m. | Columbus 1 p.m. | Columbus 12 Noon |
| 10 | 11 | 12 | McKendree 1 p.m. (DH) | Grand Valley St. 1 p.m. (DH) | 15 | 16 SIU-E 1 p.m. (DH)* |
| 17 IPFW 12 Noon (DH)* | 18 | IU Southeast 12 Noon (DH) | Quincy 12 Noon (DH)* | 21 | 22 | 23 Indianapolis 12 Noon (DH)* |
| 24 | 25 | 26 | 27 Bellarmine 12 Noon (DH)* | 28 | 29 | 30 Wisconsin- Parkside 12 Noon (DH)* |
| 31 St. Joseph's 12 Noon (DH)* | | | | | | |

APRIL

| SUN. | MON. | TUE. | WED. | THU. | FRI. | SAT. |
|--------------------------------------|------|--------------------------------------|-------------------------------------|----------------------------|--------------------------------------|---|
| | 1 | Murray State 3 p.m. | Ky. Wesleyan 1 p.m. (DH)* | 4 | 5 Bellarmine 12 Noon (DH)* | 6 Mo. Baptist 1 p.m. (DH) |
| 7 | 8 | 9 IUPUI 2 p.m. | 10 Ky. Wesleyan 12 Noon (DH)* | 11 | 12 | Quincy 12 Noon (DH)* |
| 14 Lewis 12 Noon (DH)* | 15 | 16 IU Southeast I p.m. (DH) | 17 | Mo. Baptist 2 p.m. (DH) | 19 | 20 SIU- Edwardsville 12 Noon (DH)* |
| 21 Northern Ky. 12 Noon (DH)* | 22 | McKendree 1 p.m. (DH) | 24 | 25 | 26 GLVC Baseball Tournament | 27 GLVC Baseball Tournament |
| 28 GLVC Baseball Tournament | 29 | 30 | | 5 _ | | |

MAY

| SUN. | MON. | TUE. | WED. | THU. | FRI. | SAT. |
|------------------------|------|------|------|------|------|-----------------------------|
| | | 4 . | 1 | 2 | 3 | 4 Xavier 11 a.m. (DH) |
| 5 Xavier 11 a.m. | 6 | 7 | 8 | 9 | 10 | 11 |

| *Great Lakes Valle | y Conference Games | All Games are CST |
|--------------------|--------------------|-------------------|
| Home Dates | Road Dates | |

*GLVC Games; Start Times for All Games are Central Time 1-16-96

GREAT LAKES VALLEY CONFERENCE TOURNAMENT

Friday, April 26, to Sunday, April 28 (Hosted by the Regular Season Number 1 Seed)

1996 HOME SCHEDULE

| Date | Opponent | Time |
|----------------|-------------------------|-------------|
| Fri., Mar. 1 | IUPU Indianapolis (DH) | 1:00 p.m. |
| Thu., Mar. 14 | Grand Valley State (DH) | 1:00 p.m. |
| Sun., Mar. 17 | *IUPU Ft. Wayne (DH) | 12:00 p.m. |
| Wed., Mar. 20 | *Quincy (DH) | 1:00 p.m. |
| Sat., Mar. 23 | *Indianapolis (DH) | 12:00 p.m. |
| Fri., Apr. 5 | *Bellarmine (DH) | 12:00 p.m. |
| Sat., Apr. 6 | Missouri Baptist (DH) | 1:00 p.m. |
| Wed., Apr. 10 | *Kentucky Wesleyan (DH) | 12:00 p.m. |
| Tue., Apr. 16 | IU Southeast (DH) | 1:00 p.m. |
| Sat., Apr. 20 | *SIU-Edwardsville (DH) | 1:00 p.m. |
| Sun., Apr. 21 | *Northern Kentucky (DH) | 12:00 p.m. |
| Tues., Apr. 23 | McKendree (DH) | 1:00 p.m. |
| April 26-28 | Conference Tournament | |
| GLVC Games | | |

1996 TRAVEL ITINERARY

March 2-3: West Georgia Days Inn 180 Centennial Road Carrollton, GA 30117 770/830-1000

March 4: South Carolina-Aiken Ramada Inn 110 Frontage Road Aiken, SC 29801 803/648-4272

March 5-6: Augusta Radisson Suites Inn 3038 Washington Road Augusta, GA 30907 706/868-1800

March 29: Wisconsin-Parkside Days Inn 12121 75th Street Kenosha, WI 53142 414/857-2311

March 30: St. Joseph's Carson Inn 13736 South US 231 Remington, IN 47977 219/261-2181

April 12: Quincy Comfort Inn 4100 East Broadway Quincy, IL 62301 217/228-2700

April 13: Lewis Red Roof Inn 1750 McDonough State Joliet, IL 60436 815/741-2304

May 3: Xavier Quality Inn 4747 Montgomery Rd. Norwood, OH 45212 513/351-6000

USI Screaming Eagles Quick Facts

Chairman

Secretary

Vice Chairman Vice Chairman

Location: Evansville, Ind. (pop.: 279,000)

Enrollment: 7,666

Conference: Great Lakes Valley Conference

Affiliation: NCAA II

Nickname: Screaming Eagles Colors: Red, White, and Blue Home Field: USI Baseball Field

USI Board of Trustees:

Bruce H. Baker, Boonville

Charles S. Combs, Terre Haute Harolyn G. Torain, Indianapolis Thomas F. McKenna, Carmel Louise S. Bruce, Tell City Nicole L. Cable, Crown Point Percy Clark, Jr., Indianapolis Joseph E. O'Daniel, Evansville

USI Officers:

Dr. H. Ray Hoops, President

Tina M. Kern, Evansville

Dr. John W. Byrd, Vice President for Student Affairs Dr. Robert L. Reid, Vice President for Academic Affairs Richard W. Schmidt, Vice President for Business Affairs Sherrianne M. Standley, Vice President for Advancement



USI Athletic Staff Directory

| Steve Newton, Director of Athletics(812) 464-1846 |
|---|
| Dr. Charles Bertram, Faculty Representative(812) 464-1846 |
| Bruce Pearl, Men's Basketball Coach(812) 464-1908 |
| Rick Herdes, Asst. Men's Basketball Coach(812) 465-1639 |
| Chancellor Dugan, Women's Basketball Coach |
| and Asst. Director of Athletics(812) 464-1895 |
| Kelly Boyd, Volleyball Coach and |
| Asst. Women's Basketball Coach(812) 465-1678 |
| Tony Colavecchia, Soccer Coach(812) 464-1946 |
| Jim Brown, Golf Coach and Academic Advisor(812) 464-1898 |
| Jon Mark Hall, Asst. Director of Athletics |
| and Men's Tennis Coach(812) 464-1795 |
| Keely Porter, Women's Tennis Coach(812) 424-2000 |
| Mike Goedde, Baseball Coach(812) 464-1943 |
| Bill Stegemoller, Cross Country Coach(812) 464-1710 |
| Tammy Nolan, Women's Cross Country Coach(812) 464-1846 |
| Beth Watson, Softball Coach(812) 465-1664 |
| Chris Diaz, Head Athletic Trainer(812) 465-1298 |
| Ray Simmons, Sports Information Director(812) 465-1622-O |
| (812) 475-0373-Н |
| (812) 465-7094-FAX |
| |

1996 Screaming Eagles Baseball Radio Schedule

| DATE | TEAM | RADIO |
|--------------------|------------------|--------------------------------------|
| Mar. 1 | IUPUI | WSWI |
| Mar. 3 | West Georgia | WSWI |
| Mar. 4 | West Georgia | WSWI |
| Mar. 5 | USC-Aiken | WSWI |
| Mar. 14 | Grand Valley St. | WSWI |
| Mar. 16 | SIU-Edwardsville | WSWI |
| Mar. 17 | IPFW | WSWI |
| | | WSWI |
| Mar. 20 | Quincy | |
| Mar. 23 | Indianapolis | WSWI |
| Mar. 31 | St. Joseph's | WSWI |
| Apr. 3 | Ky. Wesleyan | WPSR |
| Apr. 5 | Bellarmine | WSWI |
| Apr. 6 | Missouri Baptist | WSWI |
| Apr. 10 | Ky. Wesleyan | WSWI |
| Apr. 13 | Quincy | WSWI |
| Apr. 14 | Lewis | WSWI |
| Apr. 14 Apr. 16 | IU Southeast | WSWI |
| | | CONTROL OF THE PROPERTY AND ADDRESS. |
| Apr. 20 | SIU-Edwardsville | WSWI |
| Apr. 21 | Northern Ky. | WSWI |
| Apr. 23 | McKendree | WSWI |
| Apr. 26-28 | GLVC TOURNAMENT | |
| 1 ipi. 20-20 | | , ,,,,,,,, |

USI, on radio, can be heard on WSWI, 820AM, or WPSR 90.7FM.

USI BASEBALL OUTLOOK

Reloaded for 1996

Last season, the USI baseball team graduated one of the most successful classes in the history of the program. The class of 1995 produced three NCAA II Tournament appearances; two Great Lakes Valley Conference regular season titles; a GLVC tournament title; four players who are playing or played professional baseball; two two-time All-Americans; and five All-GLVC performers.

When such a successful group of players graduates, what is a coach to do? In the case of USI Head Coach **Mike Goedde**, who led the Screaming Eagles to a 29-23 record and their seventh consecutive winning season in 1995, the answer was simple, reload.

Goedde has 15 returning players and 15 newcomers to complete this season's roster.

The Eagles will compete in an always-tough GLVC, which will feature preseason ranked Saint Joseph's College (12th), Lewis University (17th), and Southern Illinois University-Edwardsville (27th). To go with a difficult league schedule, USI will be playing Columbus College, ranked seventh in the preseason, and Division I teams like Murray State University and Xavier University.

The Pitching Staff

The Eagles return six veteran pitchers in 1996 who will have to step up and produce if the team is going to be successful. The returning hurlers had a combined 19-18 record in 1995.

Leading the way is senior right-hander **Craig Shoobridge**, who was second on the team in wins a year ago at 5-4 with a 4.99 ERA in 13 games, nine starts. In just three seasons with four career shutouts, he is tied for first all-time at USI with Mike Fetscher (1992-95), Dennis Humphrey (1990-93), and Gene Whorl (1980-82).

Returning with Shoobridge in the starting rotation is junior left-hander **Kadish Evans**, who tied Shoobridge for second on the team in wins at 5-4 with a 5.10 ERA in 12 games and ten starts. Evans also was second on the team in complete games with three last year.

Looking to make major contributions to the staff in 1996, both in the starting rotation and out of the bullpen, are sophomores **Doug Allison**, a left-hander, and **Kyle Wagner**, a right-hander. Both contributed late in 1995 with Allison going 2-1 with a 5.64 ERA in seven appearances, including four starts; Wagner also was 2-1 with a 5.92 ERA in ten appearances and three starts.

USI will have some senior experience out of the bullpen. Senior right-hander **Shayne Stock** led the team in ERA in 1995 with a 2.57 in 21.0 innings pitched. He also had a 1-0 record in his first season as a collegiate pitcher.

Joining Stock out of the 'pen will be senior right-hander **Drew Durham,** who made 13 appearances for the Eagles in 1995, going 1-5 with a 6.75 ERA.

To give the staff some depth the Eagles have added five freshmen arms. From the right side, the Eagles have **Rudy Boals** (Howe, Ind.), who pitched for Lakeland High School in 1995; **Scott Fisher** (Connersville, Ind.), who pitched for Connersville High School; and **Peter Johnson** (Cambridge, Ind.), who pitched for Lincoln High School as a senior. On the left side, **Ryan Martin** (Evansville, Ind.) and **Jay Sparks** (Evansville, Ind.) join the team after pitching for Reitz High School last spring.

The Infielders

Around the infield the Eagles will return players in four of the five positions.

Junior **Kevin Irons** (Ft. Wayne, Ind.) returns and rotates between first and third base duties. In 1995, Irons had a career high .355 batting average and was second on the squad in RBIs with 45, while playing and starting 51 of the Eagles' 52 games last year.



Sophomore Jason Engelbrecht was the sparkplug for the Eagles' offense in 1995.

Senior **Korey Lamb** (Evansville, Ind.) returns for his final season at second base. Lamb, whose batting average dipped to .267 as a sophomore in 1994, bounced back to hit .367 as a junior with 20 RBIs. He also had a .952 fielding percentage in 145 chances at second base, including 13 double plays.

Returning at the hot corner will be senior infielder **Craig Carpenter** (Bel Air, Md.). In his first season with the Eagles, Carpenter hit .291 with 30 RBIs and 28 runs scored in 45 games, 44 starts.

Behind the plate, junior catcher **Andy Hoffman** (Evansville, Ind.), the first team All-North Central and All-GLVC performer, will be back to take charge. Hoffman led the GLVC in hitting with a .409 average, while knocking in 25 RBIs and scoring 24 runs. He also was fourth on the team with nine doubles.

Returning to fill the vacant shortstop position will be junior infielder **Chad Montgomery** (Wabash, Ind.), who saw time at both the second base and shortstop positions last year. In 30 games, 20 starts, Montgomery hit .317 with 10 RBIs and 22 runs scored. He also had six stolen bases.

From the 1995 squad, the Eagles can draw on some second-year players off the bench. Backing up Hoffman behind the plate is sophomore catcher **Rich Eyler** (Loogootee, Ind.), who hit .467 in 13 games, while freshman infielder **Jeremy Jones** (Evansville, Ind.) returns after being redshirted last season.

New to the infield squad will be freshman **Drew Bailey** (Evansville, Ind.), who attended Indiana University last season; freshman **Nate Betancourt** (Clarksville, Ind.); freshman **Jeremy Cook** (Evansville, Ind.), who played for Reitz High School last spring; and freshman **David Scheu** (Mt. Vernon, Ind.), who played for Mater Dei High School as a senior.

Joining the infielders and the corps of catchers is freshman **Steve Reed** (Clarksville, Ind.), who played for Our Lady of Providence in 1995. Reed could see action in the infield, behind the plate, or on the mound.

The Outfielders

USI has two-thirds of its starting outfield coming back to patrol the spacious perimeters of the USI Baseball Field.

Sophomore **Jason Engelbrecht** (Evansville, Ind.), who was named second team All-GLVC as a freshman, will return to centerfield. In his first season with the Eagles, he was second on the team in hitting with a .393 average while leading the team in stolen bases with 10. Engelbrecht

also knocked in 25 runs while batting in the lead-off position.

Senior **Sam Marx** (Evansville, Ind.) will move from leftfield to right-field. Marx overcame ankle injuries as a junior to hit .281 with 28 RBIs and three home runs.


Returning to challenge for the final starting spot will be sophomore **Chad Ailstock** (Van Buren, Ind.). In 22 games last season, Ailstock hit .345 with eight runs scored and five RBIs.

Joining the team and seeking the final spot is sophomore **Kyle Niemeier** (Evansville, Ind.), who was a redshirt last season; freshman **Todd Chase** (Evansville, Ind.), who played for Central High School in 1995; and freshman **Jason Folz** (Mt. Vernon, Ind.), who played for Mater Dei High School in Evansville.

UNIVERSITY OF SOUTHERN INDIANA 1996 "SCREAMING EAGLES"

| No. 19 | NAME Chad Ailstock | POS. OF | CL. So. | HT. 6-1 | WT. 165 | B-T R-R | HOMETOWN(H.S.) Van Buren, Ind. |
|---------------|-----------------------|------------|------------|----------------|------------|------------|--|
| 28 | | P | So. | 6-3 | 200 | L-L | (Eastbrook) Rockville, Ind. |
| | Doug Allison | | | | | | (Rockville) |
| 4 | Drew Bailey | IF | Fr. | 5-10 | 155 | R-R | Evansville, Ind. (Memorial) |
| 13 | Nate Betancourt | IF | Fr. | 5-8 | 135 | R-R | Clarksville, Ind. (Clarksville) |
| 35 | Rudy Boals | P | Fr. | 6-5 | 225 | R-R | Howe, Ind. (Lakeland) |
| 32 | Craig Carpenter | IF | Sr. | 6-3 | 215 | R-R | Bel Air, Md. |
| 15 | Todd Chase | OF | Fr. | 5-9 | 160 | L-L | (Bel Air) Evansville, Ind. (Central) |
| 14 | Jeremy Cook | IF | Fr. | 6-0 | 165 | R-R | Evansville, Ind. |
| 12 | Drew Durham | P | Sr. | 6-1 | 205 | R-R | (Reitz) Greenfield, Ind. (Greenfield Central) |
| 5 | Jason Engelbrecht | OF | So. | 5-8 | 140 | R-R | Evansville, Ind. |
| 16 | Kadish Evans | P | Jr. | 5-8 | 155 | L-L | (Harrison) Auburn, Ind. (Dekalb) |
| 21 | Rich Eyler | C | So. | 5-11 | 215 | R-R | Loogootee, Ind. (Loogootee) |
| . 18 | Scott Fisher | P | Fr. | 5-11 | 170 | R-R | Connersville, Ind. (Connersville) |
| 3 | Jason Folz | OF | Fr. | 6-1 | 175 | R-R | Mt. Vernon, Ind. (Mater Dei) |
| 7 | Andy Hoffman | C | Jr. | 6-1 | 175 | R-R | Evansville, Ind. (Mater Dei) |
| 20 | Kevin Irons | IF | Jr. | 5-10 | 180 | R-R | Ft. Wayne, Ind. (Carroll) |
| 33 | Peter Johnson | P | Fr. | 6-2 | 190 | R-R | Cambridge City, Ind. (Lincoln) |
| 6 | Jeremy Jones | IF | Fr. | 5-10 | 170 | R-R | Evansville, Ind. (Bosse) |
| 8 | Korey Lamb | IF | Sr. | 5-10 | 155 | R-R | Evansville, Ind. (Reitz) |
| 27 | Ryan Martin | P | Fr. | 6-3 | 195 | L-L | Evansville, Ind. (Reitz) |
| 24 | Sam Marx | OF | Sr. | 6-1 | 200 | R-R | Evansville, Ind. (Mater Dei) |
| 2 | Chad Montgomery | IF | Jr. | 5-11 | 150 | R-R | Wabash, Ind. (Wabash) |
| 11 | Kyle Niemeier | OF | So. | 6-0 | 150 | L-R | Evansville, Ind. (Mater Dei) |
| 26 | Steve Reed | IF/C | Fr. | 6-3 | 200 | R-R | Clarksville, Ind. |
| 17 | David Scheu | IF | Fr. | 6-2 | 175 | R-R | (Our Lady of Prov.) Mt. Vernon, Ind. (Mater Dei) |
| 22 | Craig Shoobridge | P | Sr. | 6-0 | 200 | R-R | Winslow, Ind. |
| 31 | Jay Sparks | P | Fr. | 5-9 | 205 | L-L | (Pike Central) Evansville, Ind. (Reitz) |
| 29 | Corey Steele | C | Fr. | 5-11 | 175 | R-R | Chandler, Ind. |
| 30 | Shayne Stock | P | Sr. | 6-0 | 175 | R-R | (Castle) New Albany, Ind. (Clarksville) |
| 10 | Kyle Wagner | P | So. | 6-1 | 165 | R-R | Evansville, Ind. (Memorial) |

HEAD COACH: Mike Goedde ASSISTANT COACH: Chris Barney



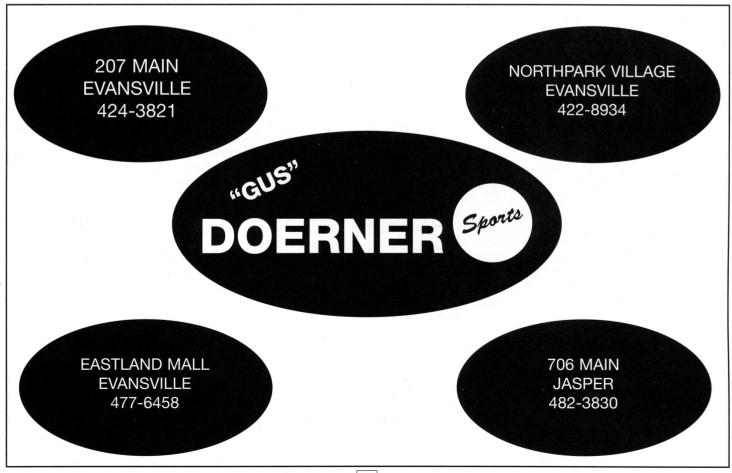
Senior Craig Shoobridge will lead the 1996 pitching staff.

USI NUMERICAL ROSTER

| | USI MUNIERICAL ROSTE | |
|-----------------------|----------------------|---------------|
| No. | NAME | POS. |
| | Chad Montgomery | IF |
| 3 | Jason Folz | OF |
| 2 3 4 5 6 | Drew Bailey | IF |
| 5 | Jason Engelbrecht | OF |
| 6 | Jeremy Jones | IF |
| 7 | Andy Hoffman | \mathbf{C} |
| 8 | Korey Lamb | IF |
| 10 | Kyle Wagner | P |
| 11 | Kyle Niemeier | OF |
| 12 | Drew Durham | P |
| 13 | Nate Betancourt | IF |
| 14 | Jeremy Cook | \mathbf{IF} |
| 15 | Todd Chase | OF |
| 16 | Kadish Evans | P |
| 17 | David Scheu | IF |
| 18 | Scott Fisher | P |
| 19 | Chad Ailstock | OF |
| 20 | Kevin Irons | \mathbf{IF} |
| 21 | Rich Eyler | C |
| 22 | Craig Shoobridge | P |
| 24 | Sam Marx | OF |
| 26 | Steve Reed | IF/C |
| 27 | Ryan Martin | P |
| 28 | Doug Allison | \mathbf{P} |
| 29 | Corey Steele | C |
| 30 | Shayne Stock | P |
| 31 | Jay Sparks | P |
| 32 | Craig Carpenter | IF |
| 33 | Peter Johnson | P |
| 35 | Rudy Boals | P |



Back Row (L-R): Head Coach Mike Goedde, Shayne Stock, Sam Marx, Drew Durham, Craig Carpenter, Doug Allison, Rudy Boals, Steve Reed, Ryan Martin, Chad Ailstock, Peter Johnson, Craig Shoobridge, Asst. Coach Chris Barney. Middle Row (L-R): Jeremy Cook, Rich Eyler, Chad Montgomery, Kyle Niemeier, Kyle Wagner, Andy Hoffman, Korey Lamb, Scott Fisher, David Scheu, Kevin Irons. Front Row (L-R): Jason Folz, Jay Sparks, Todd Chase, Kadish Evans, Jeremy Jones, Jason Engelbrecht, Drew Bailey, Nate Betancourt, Corey Steele.



About the University of Southern Indiana Baseball Field

The USI baseball field became the permanent home of the Screaming Eagles 22 years ago and has seen outstanding players and great games. Today, it stands as one of the premiere playing surfaces in southern Indiana and the NCAA Division II.

Located on the USI campus, it has concession stands, media accommodations, seating for approximately 200 fans, and restrooms. In close proximity to the field is the Bent Twig Outdoor Education Center, a picnic/nature area down the left- and rightfield lines.

In the outfield, the dimensions measure 355 ft. down the lines, 375 ft. to the power alleys, and 385 ft. to dead center-field. The entire area is maintained by a computerized-underground sprinkler system installed in 1992. Behind the fence is a beautiful tree line which provides an excellent hitting background.

As the program has developed, so has the playing field. In 1987, two all-weather batting cages and a 15-ft. warning track along the outfield fence were added to the facility. The summer of 1989 brought resurfacing of the infield with a special blend of brick dust to create an all-weather field. Resurfaced in the fall of 1994, the brick dust is protected by a tarp which covers the entire infield. The tarp enables the Eagles to play and practice when most teams in the midwest are rained out.

The nine-inning scoreboard was added in 1993. It has high visibility and displays inning-by-inning scoring and current runs, hits, and errors.

During the summer, the field is home to the Funkhouser American Legion team which hosted the 1994 American Legion Tournament. The diamond became a practice facility for movie stars during the making of the movie *A League of Their Own* in August 1992.



WALXMART®

ALWAYS LOW PRICES. ALWAYS WAL-MART.



WEST SIDE WAL-MART

OPEN 24 HOURS
7 DAYS A WEEK
FOR YOUR SHOPPING CONVIENCE

Phone 812-424-5475 4551 University Dr. Evansville, IN 47712

Head Coach Mike Goedde

Mike Goedde is in his third season as head baseball coach at the University of Southern Indiana. He successfully led the Eagles to their seventh consecutive winning season at 29-23 last year.

In his first season, Goedde led the Eagles to a 36-19 record and berths in the Great Lakes Valley Conference and NCAA Division II Central Region tournaments.


Prior to coming to USI, Goedde was an assistant coach at the University of Evansville (UE) under head coach Jim Brownlee from 1986-1988 and 1990-1993.

While Goedde was at UE, the baseball team was the Midwestern Collegiate Conference champion in 1988 and 1990. In 1988, the pitching staff had the second best ERA in the country with a 2.99. This staff featured major league All-Star Andy Benes, who plays professionally for the St. Louis Cardinals.


In professional baseball, Goedde was signed as a pitcher in the fourth round of the 1983 draft by the Cincinnati Reds and spent three seasons in their farm system (1983-1985). In 1989, Goedde was a pitching instructor with the Cincinnati Reds organization in the Pioneer League at Billings, Mont.

The Evansville native graduated from UE with a degree in sports administration, and from Mater Dei High School.

In addition to his duties as baseball coach, Goedde also is assistant intramurals director at USI.



Assistant Coach Chris Barney



Assistant Coach Chris Barney is in his third season at USI as the hitting instructor and working with the infielders and outfielders.

Barney joined Goedde's staff in 1993-94 after spending the 1992-93 year at Tusculum College in Greenville, Tenn. Prior to working at Tusculum, Barney spent three-and-a-half years (1989-92) with Tennessee Wesleyan College as an assistant coach. While at both schools, he was responsible for daily practices, field maintenance, and fund-raising projects.

Barney graduated from Tennessee Wesleyan with a degree in business administration.

UNIVERSITY OF SOUTHERN INDIANA BASEBALL HEAD COACHES

GLVC TOURNAMENT CHAMPIONSHIPS: 1983, 1985, 1993 NCAA REGIONAL APPEARANCES:

1979, 1983, 1989, 1992, 1993, 1994

JIM BROWN (1971-1975) 49- 80 LARRY SHOWN (1976-1987) 220-230 GARY REDMAN (1988-1993) 191-120 MICHAEL GOEDDE (1994-PRESENT) 65- 42

1996 SCREAMING EAGLES BASEBALL TEAM



Chad Ailstock

Sophomore...Outfielder...6-1...165 Van Buren, Ind. (Eastbrook)...Bats-R Throws-R MAJOR: Respiratory Therapy



1995: Hit .345 in 22 games as a freshman with eight runs scored and five RBIs. **HIGH SCHOOL:** Earned seven letters in baseball, basketball, football, and track at Eastbrook High School...led the state in home runs with 12 in 1994...named All-MIC in 1993 and 1994 and All-County in 1994.

G AB R H 2B 3B HR RBI BB SO SB BA 22 29 8 10 0 0 0 5 2 3 0 .345



695

Doug Allison

Sophomore...Pitcher...6-3...200 Rockville, Ind. (Rockville)...Bats-L Throws-L MAJOR: Education

1995: Pitched well late in the season and finished his first season with the Eagles with a 5.64 ERA and a 2-1 record...had 18 strikeouts in 22.3 innings pitched as a freshman. **HIGH SCHOOL:** Attended Rockville High School and earned ten letters in baseball, basketball and tennis...led RHS with the lowest ERA in three seasons and was named All-Conference twice.

G IP H ER BB SO CG SV SH W- L ERA '95 7 22.3 23 13 18 14 0 0 1 2- 1 .5.64



Drew Bailey

Freshman...Infielder...5-10...155 Evansville, Ind. (Memorial)...Bats-R Throws-R MAJOR: Accounting



TRANSFER: Transferred to USI from Indiana University...was a member of the 1995 Hoosier baseball team, did not letter. **HIGH SCHOOL:** Earned two letters playing baseball at Evansville Memorial High School...hit .420 and was named All-City in 1994...was a member of Memorial's 1993 state championship team.



Nate Betancourt

13

Freshman...Infielder...5-8...135 Clarksville, Ind. (Clarksville)...Bats-R Throws-R MAJOR: Undecided

HIGH SCHOOL: Participated in baseball, basketball, and football at Clarksville High School, earning four letters...hit .383 with four home runs, 18 RBIs, and 25 stolen bases as a senior...was named the team's Most Valuable Player and to the Mid Southern All-Conference team in 1995.



Rudy Boals

Freshman...Pitcher...6-5...225 Howe, Ind. (Lakeland)...Bats-R Throws-R MAJOR: Undecided



HIGH SCHOOL: Earned nine letters in baseball, basketball, and football at Lakeland High School in LaGrange, Ind...named All-Area in 1994 and 1995...led the team in batting average and wins as a junior in 1994...was the Most Valuable Lineman in football and led the team in rebounding in basketball as a senior.



Craig Carpenter

6-3...215

Senior...Infielder...6-3...215 Bel Air, Md. (Bel Air)...Bats-R Throws-R MAJOR: Physical Education

1995: Played in 45 games, 44 starts, in his first season with the Eagles...hit .291 and was fourth on the team with 30 RBIs. JUNIOR COLLEGE: Was a two-time junior college All-American at Harford Community College...hit .409 with 33 RBIs, seven home runs, seven doubles, and 11 stolen bases as a sophomore. HIGH SCHOOL: Earned nine letters in baseball, basketball, and soccer at Bel Air High School...was named All-State as a senior and All-Conference as sophomore, junior, and senior.

G AB R H 2B 3B HR RBI BB SO SB BA '95 45 148 28 43 4 1 1 30 17 23 6 291



Todd Chase

Freshman...Outfielder...5-9...160 Evansville, Ind. (Central)...Bats-L Throws-L MAJOR: Business Administration



HIGH SCHOOL: Participated in baseball and football at Evansville Central High School, earning six letters...holds Central's single-season record for on-base percentage set in 1995...also holds the career records for games played, runs, hits, walks, stolen bases, and on-base percentage.



Jeremy Cook



Freshman...Infielder...6-0...165 Evansville, Ind. (Reitz)...Bats-R Throws-R MAJOR: Undecided

HIGH SCHOOL: Lettered twice in baseball at Reitz High School...was given the Wayne Weller Award and the Kiwanis Award for baseball in 1995.



Senior 3B Craig Carpenter



Drew Durham




Senior...Pitcher...6-0...205 Greenfield, Ind. (Greenfield Central)... Bats-R Throws-R MAJOR: Business Administration

1995: Appeared in 32 innings in 13 games in his first year with the Eagles...had a 1-5 record and 22 strikeouts as a junior. **JUNIOR COLLEGE:** Played two seasons for Wabash Valley Junior College...was named to the Region 24 Junior College All-Star team. **HIGH SCHOOL:** Attended Greenfield High School.

G IP H ER BB SO CG SV SH W-L ERA

'95 13 32.0 40 18 22 24 1 0 2 1-5 6.75



Senior RHP Drew Durham



Jason Engelbrecht



Sophomore...Infielder/Outfielder...5-8...140 Evansville, Ind. (Harrison)....Bats-R Throws-R MAJOR: Physical Education

1995: Named to the GLVC's second team All-Conference as an out-fielder...was second on the team in hitting with a .393 batting average in 50 games as a freshman...led the team in stolen bases (10) and was fourth on the squad in doubles (10) and runs scored (41). 1994: Redshirted. HIGH SCHOOL: Was a four-year varsity letter winner and named All-City at Harrison High School. SUMMER BASE-BALL: Set the Newburgh American Legion team record for hits in a season (72) in 1992...was a member of the Newburgh American Legion teams which were state champions and regional runners-up in 1992 and state runners-up in 1993.

G AB R H 2B 3B HR RBI BB SO SB BA '95 50 173 41 68 10 3 0 25 17 11 10 .393



Kadish Evans

Junior...Pitcher/Outfielder...5-8...155 Auburn, Ind. (Dekalb)...Bats-L Throws-L MAJOR: Business Administration



1995: Moved into the starting rotation as a sophomore and had a 5-4 record in 10 starts...tied for second on the team in complete games (3) and wins (5)...had a 5.10 ERA in 65.3 innings pitched with 39 strikeouts and only 13 walks. 1994: Was 2-4 in 15 appearances and four starts as a freshman...had a 4.40 ERA in 45.0 innings pitched in his first season with the team...came on late in the year and earned a start in the NCAA II North Central Regionals. HIGH SCHOOL: Named first team All-Conference as a senior at Dekalb High School...led the team in hitting as a junior with a .464...also participated in football and basketball at DHS.

| | \mathbf{G} | IP | H | BB | SO | $\mathbf{E}\mathbf{R}$ | CG | \mathbf{SH} | \mathbf{SV} | W- | \mathbf{L} | ERA |
|------------|--------------|-------|-----|----|----|------------------------|----|---------------|---------------|----|--------------|------|
| '94 | 15 | 45.0 | 56 | 14 | 18 | 22 | 0 | 0 | 1 | 2- | 4 | 4.40 |
| '95 | 12 | 65.3 | 92 | 13 | 39 | 37 | 3 | 0 | 0 | 5- | 4 | 5.10 |
| TOT. | 27 | 110.3 | 148 | 27 | 57 | 59 | 3 | 0 | 1 | 7- | 8 | 4.81 |



Rich Eyler



Sophomore...Catcher...5-11...215 Loogootee, Ind. (Loogootee)...Bats-R Throws-R MAJOR: Elementary Education

1995: Hit .467 in 13 games as a freshman with six RBIs and five runs scored. **HIGH SCHOOL:** Won four letters in baseball, basketball, and tennis at Loogootee High School...was a member of the sectional championship team in 1994.

G AB R H 2B 3B HR RBI BB SO SB BA '95 13 15 5 7 0 0 0 6 2 3 0 .467



Scott Fisher

Freshman...Pitcher...5-11...170 Connersville, Ind. (Connersville)...Bats-R Throws-R MAJOR: Sociology



HIGH SCHOOL: Earned two letters in baseball at Connersville High School...named to the South All-Star team and All-Conference in 1995...also named to the 1992 Babe Ruth All-State team in 1992.



Jason Folz

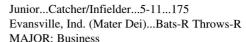


Freshman...Outfielder...6-1...175 Mt. Vernon, Ind. (Mater Dei)...Bats-R Throws-R MAJOR: Occupational Therapy

HIGH SCHOOL: Earned nine letters in baseball, basketball, and football at Mater Dei High School in Evansville...given the Kiwanis Award in 1995 and was named All-City and All-Metro in baseball in 1994...also named All-Conference and All-Metro in football in 1994.



Andy Hoffman





1995: Named first team All-North Central Region as a catcher...also named to the GLVC's first team All-Conference and led the GLVC in hitting with a .409 batting average...had 24 runs scored and 25 RBIs in 40 games as a sophomore. **1994:** Saw action in 17 games as a freshman, hitting .304 with four runs scored and two RBIs in 23 plate appearances. **HIGH SCHOOL:** Participated in baseball, basketball, and soccer at Mater Dei High School, winning four letters.

| | G | \mathbf{AB} | R | Н | 2B | 3B | HR | RBI | \mathbf{BB} | \mathbf{SO} | SB | $\mathbf{B}\mathbf{A}$ |
|------------|----|---------------|----|----|----|-----------|----|-----|---------------|---------------|----|------------------------|
| '94 | 17 | 23 | 4 | 7 | 0 | 0 | 0 | 2 | 4 | 6 | 1 | .304 |
| '95 | 40 | 115 | 24 | 47 | 9 | 0 | 3 | 25 | 16 | 14 | 3 | .409 |
| TOT. | 57 | 138 | 28 | 54 | 9 | 0 | 3 | 27 | 30 | 20 | 4 | .391 |



Kevin Irons



Junior...Infielder...5-10...180 Ft. Wayne, Ind. (Carroll)...Bats-R Throws-R MAJOR: Physical Education

1995: Played and started in 51 of USI's 52 games as a sophomore...alternated between third base and the first base positions...hit .355 and was second on the team in RBIs with 45 and third in runs scored with 50. 1994: Played in 51 games for the Eagles as a freshman, mainly as the designated hitter...hit .319 with 36 RBIs and three home runs. HIGH SCHOOL: Won four letters each in baseball and hockey at Carroll High School in Ft. Wayne, Ind...was named Most Valuable Player and to the Northeast Hoosier All-Conference team as a sophomore, junior and senior in baseball at CHS.

| | \mathbf{G} | AB | R | Н | 2B | 3B | $\mathbf{H}\mathbf{R}$ | RBI | $\mathbf{B}\mathbf{B}$ | SO | SB | BA |
|------------|--------------|-----|----|-----|-----------|-----------|------------------------|-----|------------------------|----|----|------|
| '94 | 51 | 160 | 25 | 51 | 9 | 1 | 3 | 36 | 19 | 18 | 6 | .319 |
| '95 | 51 | 172 | 50 | 61 | 14 | 3 | 4 | 45 | 21 | 19 | -1 | .355 |
| TOT. | 102 | 332 | 75 | 112 | 23 | 4 | 7 | 81 | 40 | 37 | 7 | .337 |




Peter Johnson

Freshman...Pitcher...6-2...190 Cambridge City, Ind. (Lincoln)...Bats-R Throws-R MAJOR: Physical Education



HIGH SCHOOL: Earned four letters in baseball and basketball at Lincoln High School...named All-Conference and was 9-2 with a 2.17 ERA in 84 innings pitched as a senior...also hit .412 with 29 RBIs and four home runs in 1995.



Jeremy Jones



Freshman...Infielder...5-10...175 Evansville, Ind. (Bosse)...Bats-R Throws-R MAJOR: Communications

1995: Redshirted. **HIGH SCHOOL:** Earned three letters in baseball at Bosse High School...was named All-City and Academic All-City in 1994.



Korey Lamb

Senior...Infielder...5-10...155 Evansville, Ind. (Reitz)...Bats-R Throws-R MAJOR: Education



1995: Was fourth on the team in hitting with a .367 batting average in 39 games as a junior...also had 20 RBIs and 19 runs scored. 1994: Played in 52 games, started 51, as a sophomore...fell off his pace as a freshman, hitting .267 with 14 RBIs, and nine doubles. 1993: Started at second base as a freshman and hit .336...was second in the infield in fielding percentage with a .958 in 166 chances. HIGH SCHOOL: A three-year letter winner in baseball at Reitz High School...in 1992, he hit .289, with 25 runs scored, 19 bases stolen, and nine RBIs.

| | \mathbf{G} | \mathbf{AB} | R | H | 2B | 3B | HR | RBI | $\mathbf{B}\mathbf{B}$ | \mathbf{SO} | SB | $\mathbf{B}\mathbf{A}$ |
|------------|--------------|---------------|----|-----|-----------|-----------|----|-----|------------------------|---------------|----|------------------------|
| '93 | 48 | 119 | 40 | 40 | 0 | 0 | 0 | 23 | 26 | 17 | 15 | .336 |
| '94 | 52 | 161 | 24 | 43 | 9 | 0 | 0 | 14 | 20 | 24 | 6 | .267 |
| '95 | 39 | 109 | 19 | 40 | 3 | 0 | 0 | 20 | 16 | 8 | 3 | .367 |
| TOT. | 139 | 389 | 83 | 123 | 12 | 0 | 0 | 57 | 62 | 49 | 24 | .316 |



Ryan Martin





Freshman...Pitcher...6-3...165
Evansville, Ind. (Reitz)...Bats-L Throws-L
MAJOR: Undecided

1995: Lettered in baseball, football, and wrestling at Reitz High School in Evansville...had a 3-2 record with 29 strikeouts and a 3.43 ERA in 36.7 innings as a senior.



Sam Marx






1995: Played in 43 games, started 41, mainly in leftfield as junior...hit .281 with 28 RBIs and 23 runs scored. **JUNIOR COLLEGE:** Hit .286 with 24 RBIs, ten doubles, two triples, and four stolen bases as a sophomore at John A. Logan College in 1994...was named to the NJCAA Region 24 All-Star game. **HIGH SCHOOL:** Earned five letters in baseball and basketball at Mater Dei High School.

 G
 AB
 R
 H
 2B
 3B
 HR
 RBI
 BB
 SO
 SB
 BA

 '95
 46
 135
 23
 38
 6
 0
 3
 28
 13
 21
 4
 .281



Senior 2B Korey Lamb





Chad Montgomery

Junior...Infielder...5-11...150 Wabash, Ind. (Wabash)...Bats-R Throws-R MAJOR: Communications



1995: Split time between shortstop and second base in 30 games with 20 starts...hit .317 with 22 runs scored, 10 RBIs, and six stolen bases. JUNIOR COLLEGE: Won a letter in his only season at Southwestern Michigan Junior College in Dowagiac, Mich., in 1994. HIGH SCHOOL: Attended Wabash High School, winning eight letters in baseball, basketball, football, and tennis...was named All-Conference and team Most Valuable Player in 1993 while at WHS.

G AB R H 2B 3B HR RBI BB SO SB BA '95 30 63 22 20 4 1 0 10 12 19 6 .317



Kyle Niemeier

Sophomore...Outfielder...6-0...150 Evansville, Ind. (Mater Dei)...Bats-L Throws-R MAJOR: Business

HIGH SCHOOL: Earned three letters in baseball and basketball at Mater Dei High School in Evansville...led the city in hitting in 1993 and both the city and SIAC in 1994...named All-State in 1994...also named All-Conference and All-Metro in 1993 and 1994.



Steve Reed

Freshman...Infielder/Catcher...6-3...200 Clarksville, Ind. (Our Lady of Providence)... Bats-R Throws-R MAJOR: Education



HIGH SCHOOL: Earned seven letters in baseball and football at Our Lady of Providence High School...named OLPHS Most Valuable Player in 1995...hit .398 with 11 home runs (a single season record) and 35 RBIs, while going 3-3 with a 2.52 ERA and 55 strikeouts as a senior...set career records for most at bats (384) and games played (111).



David Scheu



Freshman...Infielder...6-2...175 Mt. Vernon, Ind. (Mater Dei)...Bats-R Throws-R MAJOR: Undecided

HIGH SCHOOL: Participated in baseball, football, and wrestling at Mater Dei High School in Evansville, earning nine letters...hit .318 with 21 runs scored, 19 RBIs, and 10 stolen bases as a senior... received the Kiwanis Award in 1995...named All-State in football in 1993 and 1994...named the WAZ-TV 52 Athlete of the Year in 1994...member of the Mater Dei 1995 state champion wrestling squad.



Craig Shoobridge


Senior...Pitcher...6-0...200 Winslow, Ind. (Pike Central)...Bats-R Throws-R

MAJOR: Elementary Education



1995: Tied for second on the team in wins with a 5-4 record and a 4.99 ERA in 66.7 innings pitched...also was third on the team with 40 strikeouts. 1994: Had a strong season as a sophomore, finishing 5-4 with an ERA of 3.01 in 74.7 innings pitched. 1993: Finished strong, going 3-1 in his final four starts...highlight of the season was a 3-0 complete game shutout of Division I Southeast Missouri State University. HIGH SCHOOL: Lettered in cross country, basketball, football, and baseball at Pike Central High School near Petersburg, Ind...named the Most Valuable Pitcher and Most Valuable Player in 1992...broke former Screaming Eagle Kevin Brown's high school record at Pike Central for hits in a season with 37...also was named the 1991 Best Pitcher at PCHS.

| | \mathbf{G} | ΙP | \mathbf{H} | BB | SO | $\mathbf{E}\mathbf{R}$ | CG | \mathbf{SH} | \mathbf{SV} | W- L | ERA |
|------------|--------------|-------|--------------|----|----|------------------------|----|---------------|---------------|--------|------------|
| '93 | 8 | 46.7 | 55 | 19 | 18 | 25 | 5 | 1 | 1 | 5- 2 | 4.82 |
| '94 | 12 | 74.7 | 68 | 20 | 35 | 25 | 6 | 3 | 1 | 5- 4 | 3.01 |
| '95 | 13 | 57.7 | 70 | 21 | 40 | 32 | 2 | 0 | 1 | 5- 4 | 4.99 |
| TOT. | 33 | 179.0 | 193 | 60 | 93 | 82 | 13 | 4 | 3 | 15- 10 | 4.12 |






Jay Sparks

Freshman...Pitcher...5-9...205 Evansville, Ind. (Reitz)...Bats-L Throws-L

MAJOR: Management



HIGH SCHOOL: Earned three letters in baseball and football at Reitz High School in Evansville...had a 5-5 record with 57 strikeouts and a 3.33 ERA in 56.7 innings as a senior...had a 7-0 record and hit .420 with Funkhouser American Legion in 1995.



Corey Steele



Freshman...Catcher...5-11...175 Chandler, Ind. (Castle)...Bats-R Throws-R

MAJOR: Undecided


HIGH SCHOOL: Earned four letters in baseball and football at Castle High School in Newburgh, Ind.



Shayne Stock

Senior...Pitcher...6-0...175 New Albany, Ind. (Clarksville)...Bats-R, Throws-R

MAJOR: Education



1995: Switched from first base to the mound as a junior...saw action in 11 games and had a 1-0 record with a 2.57 ERA in 21.0 innings of relief pitching. 1994: Saw limited action at first base, hitting .071 in 14 plate appearances. 1993: Played at first base as a freshman behind former Eagles standout Brian Maurer, seeing action mainly as pinch hitter. HIĞH SCHOOL: Lettered in baseball, tennis, and football at Clarksville High School...was the 1992 Co-Most Valuable Player and led the team in RBIs (30)...hit .387 with one home run, eight doubles, and one triple in 1992 for CHS.

| | \mathbf{G} | AB | R | H | 2B | 3B | HR | RBI | BB | SO | SB | $\mathbf{B}\mathbf{A}$ |
|------------|--------------|----|---|-----|-----------|-----------|----|------------|----|----|----|------------------------|
| '93 | 10 | 16 | 7 | 8 | 1 | 1 | 0 | 4 | 0 | 0 | 0 | .500 |
| '94 | 10 | 14 | 0 | . 1 | 0 | 0 | 0 | 0 | 1 | 3 | 0 | .071 |
| TOT. | 20 | 30 | 7 | 9 | 1 | 1 | 0 | 4 | 1 | 3 | 0 | .300 |




Kyle Wagner



Sophomore...Pitcher...6-1...165 Evansville, Ind. (Memorial)...Bats-R Throws-R MAJOR: Psychology

1995: Saw action in 10 games with three starts as a freshman...had a 2-1 record with a 5.92 ERA in 24.3 innings pitched...also had 25 strikeouts in his first season with the Eagles. HIGH SCHOOL: Played baseball and basketball at Memorial High School...was a member of the 1993 State Championship team.








3119 W. MARYLAND STREET EVANSVILLE, IN 47712 (812) 425-1616

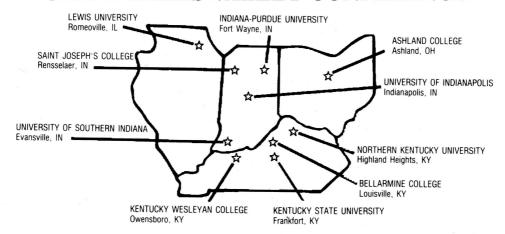






TODAY'S HOT COUNTRY HITS YOUR ALL TIME FAVORITES

GREAT LAKES VALLEY CONFERENCE



FINAL 1995 BASEBALL STANDINGS

| | GLVC | OVERALL | | | |
|---------------------------|------------|--------------|--|--|--|
| SCHOOL | RECORDPCT. | RECORD PCT. | | | |
| Saint Joseph's College*# | 12-6 .676 | 38-16-2 .696 | | | |
| Ashland Univ.**#! | 15-3 .833 | 37-21 .638 | | | |
| Indiana/Purdue Ft. Wayne | 10-8 .556 | 22-18 .550 | | | |
| Lewis Univ.# | 13-5 .722 | 38-22 .633 | | | |
| Northern Kentucky Univ. | 10-8 .556 | 25-19 .568 | | | |
| Univ. of Southern Indiana | 10-8 .556 | 29-23 .558 | | | |
| Kentucky Wesleyan College | 7-11 .389 | 14-17 .452 | | | |
| Univ. of Indianapolis | 7-11 .389 | 19-35-1 .355 | | | |
| Bellarmine College | 6-12 .333 | 16-24 .400 | | | |
| Kentucky State Univ. | 0-18 .000 | 4-30 .117 | | | |

^{*}SJC wins the GLVC Championship and NCAA II Automatic Qualifier by winning the Tournament.

FIRST TEAM

1995 ALL-GLVC TEAMS

| TIKSI TEANI | |
|-------------------------------|--------------|
| Andy Hoffman, USI | \mathbf{C} |
| Scott Robinson, Ashland | P |
| Derek Hart, Lewis | P |
| Mike Fetscher, USI | P |
| Bob Bowser, St. Joseph's | P |
| Jake Chapman, St. Joseph's | P |
| Josh Barron, Lewis | P |
| Jevon Smalley, Ashland | DH |
| Jason Krack, USI | INF |
| Ty Denney, Ashland | INF |
| Chris Grosrenaud | INF |
| Jeff Gottfired | INF |
| Kenny Edwards | INF |
| Gene Stechschulte, Ashland | INF |
| Larry Glozier, St. Joseph's | INF |
| Brian Gibbons, Lewis | OF |
| Rob Milledge, IPFW | OF |
| Chad Ramsey, Bellarmine | OF · |
| Art Carrison, St. Joseph's | OF |
| SECOND TEAM | |
| Chad Cook, St. Joseph's | C |
| Jim Crowell, Indianapolis | P |
| Erick Ocepek, Ashland | P |
| Todd Niemeier, USI | P |
| Mike Olsen, St. Joseph's | P |
| David Goes, St. Joseph's | DH |
| Kevin Malone, Bellarmine | DH |
| Dom Horgeshimer, St. Joseph's | INF |
| Andy Lyon, Bellarmine | INF |
| Rick Moss, Lewis | INF |
| Chris Helfter, Northern Ky. | INF |
| Jeff Hetzer, Northern Ky. | INF |
| Ryan Seidl, USI | OF |
| Cliff Bostrom, Ashland | OF |
| Mark Vince, IPFW | OF |
| Jason Engelbrecht | OF |
| | |

1995 GLVC BASEBALL TOURNAMENT

| Gaine 1. | Asinanu-11, if I w-0 |
|--------------------------|---|
| Game 2: | St. Joseph's-12, Lewis-7 |
| Game 3: | IPFW-11, Lewis-3 |
| Game 4: | St. Joseph's-6, Ashland-0 |
| Game 5: | Ashland-21, IPFW-6 |
| Game 6: | Ashland-7, St. Joseph's-4 |
| Game 7: | St. Joseph's-8, Ashland-4 |
| St. Joseph's College won | GLVC Tournament and the NCAA II automatic |
| qualifer. | |
| | |

GLVC ALL-TOURNAMENT TEAM

First Team

P-Bob Bowser, St. Joseph's C-Clay Fitch, Ashland 1b-Dom Horgeshimer, St. Joseph's 2b-Cody Welling, St. Joseph's 3b-Jeff Gorrfried, Ashland SS-Larry Glozier, St. Joseph's OF-Mark Vince, IPFW OF-Kurt Habermehl, Ashland OF-John Fitzgibbon, St. Joseph's DH-David Goes, St. Joseph's Utility-Gene Stechschulte, Ashland

Second Team

P-Bryan Montgomery, Ashland C-Chad Cook, St. Joseph's 1b-Ty Denney, Ashland 2b-Lou Pinto, St. Joseph's 3b-Rick Moss, Lewis SS-Brett Ratcliffe, IPFW OF-Art Carison, St. Joseph's OF-Cliff Bostrom, Ashland OF-Rob Milledge, IPFW DH-Jevon Smalley, Ashland

^{**}Ashland won the GLVC Regular Season Championship.

[#]NCAA II North Central Regional Team (Hosted by St. Joseph's)

[!]NCAA II Championship Participant (Montgomery, Ala.)

UNIVERSITY OF SOUTHERN INDIANA FINAL CUMULATIVE 1995 BASEBALL STATISTICS

| \mathbf{n} | AT | TAT | | CIT | ATE | TOF | DICC | |
|--------------|----|-----|----|-----|-----|-----|------|--|
| К | ΑI | IIN | (T | 21 | ΑI | 13 | ΓICS | |

| NAME | BA | G/GS | AB | R | H | RBI | 2B | 3B | HR | SB/SBA | BB | SO | HBP | S/SF | TB/SLUG% | ON-BASE | % | GWH | |
|-------------------|------|-------|------|-----|-----|-----|-----------|----|----|--------|-----|-----|-----|-------|----------|----------|------|------------|--|
| RICH EYLER | .467 | 13/2 | 15 | 5 | 7 | 6 | 0 | 0 | 0 | 0/0 | 2 | 3 | 2 | 0/1 | 7/.467 | 12/20 | .550 | 0 | |
| ANDY HOFFMAN | .409 | 40/33 | 115 | 24 | 47 | 25 | 9 | 0 | 3 | 3/7 | 16 | 14 | - 1 | 0/0 | 65/.565 | 71/130 | .485 | 3 | |
| JASON ENGELBRECHT | .393 | 50/48 | 173 | 41 | 68 | 25 | 10 | 3 | 0 | 10/19 | 17 | 11 | 8 | 3/4 | 84/.486 | 106/205 | .460 | 3 | |
| Jason Krack | .378 | 52/52 | 180 | 52 | 68 | 56 | 13 | 1 | 9 | 9/13 | 28 | 17 | 4 | 0/9 | 110/.611 | 110/222 | .452 | 9 | |
| KOREY LAMB | .367 | 39/38 | 109 | 19 | 40 | 20 | 3 | 0 | 0 | 3/6 | 16 | 8 | 3 | 5/0 | 43/.394 | 64/133 | .461 | 0 | |
| Ryan Seidly | .356 | 52/52 | 174 | 43 | 62 | 42 | 13 | 2 | 4 | 6/6 | 19 | 22 | 2 | 1/4 | 92/.529 | 91/200 | .417 | 1 , | |
| KEVIN IRONS | .355 | 51/51 | 172 | 50 | 61 | 45 | 14 | 3 | 4 | 1/2 | 21 | 17 | 6 | 3/4 | 93/.541 | 99/205 | .433 | 3 | |
| CHAD AILSTOCK | .345 | 22/5 | 29 | 8 | 10 | 5 | 0 | 0 | 0 | 0/0 | 2 | 3 | 1 | 0/0 | 10/.345 | 14/32 | .406 | 1 | |
| CHAD MONTGOMERY | .317 | 30/20 | 63 | 22 | 20 | 10 | 4 | 1 | 0 | 6/9 | 12 | 19 | 2 | 0/2 | 26/.413 | 39/77 | .430 | 0 | |
| Barry Strauser | .313 | 51/51 | 192 | 51 | 60 | 25 | 9 | 1 | 2 | 5/7 | 32 | 32 | 1 | 3/2 | 77/.401 | 106/230 | .410 | 0 | |
| CRAIG CARPENTER | .291 | 45/44 | 148 | 28 | 43 | 30 | 4 | 1 | 1 | 5/7 | 17 | 23 | 3 | 3/5 | 52/.351 | 70/174 | .364 | 2 | |
| SAM MARX | .281 | 46/43 | 135 | 23 | 38 | 28 | 6 | 0 | 3 | 4/6 | 13 | 21 | 8 | 1/2 | 53/.393 | 66/159 | .373 | 1. | |
| Toby Wolfe | .275 | 24/9 | 40 | 8 | 11 | 8 | 2 | 0 | 1 | 0/1 | 6 | 10 | 3 | 0/2 | 16/.400 | 23/51 | .392 | 2 | |
| Darryl Adler | .141 | 26/23 | 64 | 11 | 9 | 4 | 1 | 0 | 0 | 2/3 | 5 | 18 | 3 | 4/0 | 10/.156 | 24/76 | .236 | 0 | |
| | | | | | | | | | | | | | | | | | | | |
| USI | .338 | 52/52 | 1609 | 385 | 544 | 329 | 89 | 12 | 27 | 54/86 | 206 | 218 | 47 | 23/35 | 738/.459 | 895/1914 | .420 | | |
| OPP | .291 | 52/52 | 1559 | 267 | 454 | 211 | 89 | 9 | 22 | 44/82 | 149 | 283 | 35 | 14/13 | 627/.402 | 722/1770 | .363 | - | |
| | | | | | | | | | | | | | | | | | | | |

PITCHING STATISTICS

| NAME | ERA | G/GS | W-L | % | SV | CG | SHO | IP | H | R | ER | BB | SO | IBB | HB | WP | BK | 2B | 3B | HR |
|------------------|------------|-------|-------|-------|-----|----|-----|-------|-----|-----|-----|-----|-----|-----|----|-----|----|-----------|-----------|----|
| SHAYNE STOCK | 2.57 | 11/0 | 1-0 | 1.000 | 0 | 0 | 0 | 21.0 | 22 | 14 | 6 | 6 | 9 | 0 | 5 | 2 | 0 | 3 | 0 | 3 |
| Mike Fetscher | 2.63 | 17/6 | 4-3 | .571 | 6 | 3 | 1 | 61.7 | 61 | 29 | 18 | 19 | 44 | 0 | 2 | 8 | 1 | 9 | 3 | 0 |
| Todd Niemeier | 3.51 | 11/11 | 6-2 | .750 | 0 | 4 | 1 | 66.7 | 63 | 34 | 26 | 19 | 58 | 0 | 2 | 6 | 1 | 14 | 1 | 3 |
| CRAIG SHOOBRIDGE | 4.99 | 13/9 | 5-4 | .556 | 1 | 2 | 0 | 57.7 | 70 | 37 | 32 | 21 | 40 | 0 | 6 | 3 | 0 | 16 | 2 | 3 |
| KADISH EVANS | 5.10 | 12/10 | 5-4 | .556 | 0 | 3 | 0 | 65.3 | 92 | 48 | 37 | 13 | 39 | 0 | 7 | 4 | 0 | 21 | 2 | 4 |
| DOUG ALLISON | 5.64 | 7/4 | 2-1 | .667 | 1 | 0 | 0 | 22.3 | 23 | 16 | 14 | 13 | 18 | 0 | 3 | 3 | 1 | 4 | 0 | 3 |
| KYLE WAGNER | 5.92 | 10/3 | 2-1 | .667 | 1 | 2 | 2 | 24.3 | 26 | 19 | 16 | 16 | 25 | 0 | 5 | 5 | 0 | 5 | 0 | 2 |
| Steve Baker | 6.31 | 14/8 | 3-3 | .500 | 0 | 1 | 0 | 41.3 | 57 | 40 | 29 | 24 | 28 | 0 | 2 | , 3 | 1 | 8 | 1 | 3 |
| DREW DURHAM | 6.75 | 13/2 | 1-5 | .167 | 2 | 1 | 0 | 32.0 | 40 | 30 | 24 | 18 | 22 | 1 | | 8 | 0 | 9 | 0 | 1 |
| | | | | | | | | | | | | | | | | | | | | |
| USI | 4.63 | 52/52 | 29-23 | .558 | .11 | 16 | 5 | 392.3 | 454 | 267 | 202 | 149 | 283 | 1 | 35 | 42 | 4 | 89 | 9 | 22 |
| OPP | 7.31 | 52/52 | 23-29 | .442 | 4 | 23 | 4 | 389.0 | 544 | 385 | 316 | 206 | 218 | 3 | 47 | 56 | 3 | 89 | 12 | 27 |

SCORE BY INNINGS

| | 1 | 2 | 3 | 4 | 5 | 6 | 7 | 8 | 9 | EXTRA | TOTAL | DOUBLE PLAYS | LEFT-ON-BASE |
|-----|----|----|----|----|----|----|----|----|----|-------|-------|--------------|--------------|
| USI | 58 | 63 | 70 | 50 | 46 | 44 | 18 | 14 | 22 | 0 | 385 | 38 | 368 |
| OPP | 40 | 19 | 33 | 38 | 26 | 39 | 49 | 11 | 11 | 1 | 267 | 27 | 327 |

| 1995 USI BASE | BALL SCOR | *Ashland | 0-9 | L |
|--------------------|----------------|------------------------------|-----------------------|-----------------------|
| OPP | SCORE W/ | *IUPU Ft. Wayne | 5-0 | W |
| +QUINCY | 7-0 W | *IUPU Ft. Wayne | 12-15 | L |
| +QUINCY | 4-2 W | #MURRAY STATE | 4-6 | L |
| +QUINCY | 6-7 L | #Austin Peay | 2-7 | L |
| #Tennessee-Martin | 1-2 L | *Bellarmine | 7-6 | W |
| #Indiana | 0-4 L | *Bellarmine | 2-9 | L |
| +HILLSDALE | 3-2 W | *Kentucky State | 5-3 | \mathbf{W}^{\prime} |
| +HILLSDALE | 6-3 W | *Kentucky State | 16-1 | W |
| +S. Carolina-Aiken | 10-5 W | %IUPU INDIANAPOLIS | 9-3 | W |
| +Augusta | 14-5 W | %IUPU INDIANAPOLIS | 28-2 | W |
| +Augusta | 8-7 W | *KENTUCKY WESLEYAN | 18-2 | W |
| +Columbus | 7-4 W | *KENTUCKY WESLEYAN | 18-4 | W |
| +Columbus | 10-15 L | +SIU-Edwardsville | 4-8 | L |
| %INDIANA-SOUTHEAST | 12-1 W | +SIU-Edwardsville | 3-5 | L |
| %INDIANA-SOUTHEAST | 9-3 W | , %MCKENDREE | 4-5 | L |
| *LEWIS | 4-3 W | MCKENDREE | 5-3 | W |
| *LEWIS | 4-7 L | %IUPU Indianapolis | 18-0 | \mathbf{W} |
| *ST. JOSEPH'S | 1-9 L | %IUPU Indianapolis | 10-2 | W |
| *ST. JOSEPH'S | 12-6 W | 10 mm cs / (0) 1 M/D | 5-4 | W |
| #Murray State | 12-13 L | +Wisconsin-Parkside | 2-3 | L |
| +SIU-EDWARDSVILLE | 4-18 L | +Wisconsin-Parkside | 10-5 | \mathbf{W} |
| *NORTHERN KENTUCKY | 2-6 L | $\pm Ouincv ((a) \cup WP)$ | 4-5 | L |
| *NORTHERN KENTUCKY | 15-18 L | %(TIMBERLAND) | 8-0 | \mathbf{W} |
| *INDIANAPOLIS | 10-1 W | | | |
| *INDIANAPOLIS | 11-4 W | | | |
| %Indiana-Southeast | 3-6 L | | AA II % NCAA III/NAIA | |
| %Indiana-Southeast | 6-0 W | I Overall Record: 29-25 NAIA | /NCAA III: 9-2 | |
| +SIU-Edwardsville | | 1 | A I: 0-5 | |
| *Ashland | 1-4 L 4-5 L | | | |
| Asmanu | 4-3 | | | |

USI BASEBALL SERIES RECORDS WITH OPPONENTS

| SCHOOL | RECORD | Indiana | 1- 2 | Quincy College | 4- 3 |
|-----------------------|--------|-----------------------|-------|------------------------|-------|
| Adrian | 1-0 | Indianapolis | 17-22 | Rockford | 0- 2 |
| American University | 1-0 | Indiana State | 1-3 | Rochester Tech | 0- 1 |
| Armstrong State | 1-8 | IP Fort Wayne | 9- 3 | Rose Hulman | 8- 1 |
| Ashland | 9- 6 | IUPUI | 11- 1 | Sacred Heart(Conn.) | 1- 1 |
| Augusta College(Ga.) | 3- 9 | IU Southeast | 11- 2 | Savannah State | 1- 0 |
| Augustana | 2-0 | Iowa | 0- 1 | Shepherd(W.Va.) | 1-0 |
| Austin Peay | 0-4 | Jacksonville | 0- 1 | Shippensburg | 3- 1 |
| Bellarmine | 36-33 | Kentucky State | 11-3 | S.C. Aiken | 4- 7 |
| Belmont College | 0- 2 | Kentucky Wesleyan | 57-38 | South Dakota State | 1- 1 |
| Bloomsburg | 1- 0 | LaSalle | 0-1 | SE Louisiana | 0- 2 |
| Butler | 2-6 | Livingston | 1-0 | SE Missouri State | 26-23 |
| Carson Newman | 0- 1 | Lewis | 17-30 | SW Louisiana | 1- 5 |
| Central Missouri | 2- 1 | Louisville | 0-3 | SIU-Carbondale | 1- 1 |
| Central State | 0- 1 | Mankato State(Minn.) | 0- 1 | SIU-Edwardsville | 20-35 |
| Chicago State | 2- 0 | Mansfield(Pa.) | 1- 0 | Slippery Rock | 1- 2 |
| Clarion | 1-0 | Marian | 9- 7 | St. Joseph's | 17- 7 |
| Columbus(Ga.) | 0-3 | McKendree | 9- 3 | St. John's | 1-0 |
| Cumberland | 2-11 | Milligan | 1-0 | St. Leo | 1- 2 |
| David Lipscomb | 1-11 | Missouri Baptist | 1-1 | St. Mary's | 1- 1 |
| Dayton | 1-0 | Missouri-St.Louis | 16-16 | Swarthmore | 0- 1 |
| Denison | 1-0 | Mississippi | 0-2 | Tampa | 0- 1 |
| DePauw | 1- 1 | Mount Olive(NC) | 1-0 | Tennessee-Martin | 5- 3 |
| Eastern Illinois | 5-17 | Murray State | 3-0 | Trinity College | 0- 1 |
| Eckerd College(Fla.) | 0-2 | Nichols State | 0- 2 | Troy State | 0- 1 |
| Erskine | 3- 0 | North Dakota | 0- 1 | UNC-Charlotte | 0-1 |
| Evansville | 18-24 | North Florida | 0- 1 | Vincennes | 2- 0 |
| Flagler College(Fla.) | 2-0 | Northeastern Illinois | 1-0 | Washington(Mo.) | 3- 3 |
| Fort Valley | 2-0 | Northern Kentucky | 25-14 | West Georgia College | 7-12 |
| Franklin | 4- 0 | Northwood | 9- 2 | Western Illinois | 0-2 |
| Georgia Southern | 0-3 | Oakland(Mich.) | 1- 1 | Western Kentucky | 2-8 |
| Georgia State | 1-2 | Oakland City | 46- 1 | West Virginia | 1-0 |
| Grand Valley State | 1-0 | Ohio Wesleyan | 1- 1 | West Virginia Wesleyan | 1-0 |
| Greenville College | 2- 2 | Olney Central | 1- 0 | Whittenburg | 2- 1 |
| Hanover | 3- 0 | Paine College(Ga.) | 7- 0 | Winona State | 0- 1 |
| Huntington | 1- 2 | Philadelphia Textile | 1- 1 | Wisconsin | 1- 1 |
| Illinois State | 1- 0 | Purdue | 0-2 | Wisconsin Platteville | 1-0 |
| Illinois Tech | 0- 1 | Purdue Calumet | 1- 3 | Wright State | 1- 7 |

EDDIE GEIS'S

Barber & Beauty Shop

Tanning Rooms

414 S. Barker

424-2489

GOOD LUCK EAGLES

HILLTOP INN

STEAKS • CHICKEN • SEAFOOD NOON LUNCHES

"Meet Your Friends At The Hilltop For A Great Time!"

1100 HARMONY WAY

422-1757

USI IN THE NCAA II TOURNAMENT

1979

SOUTHERN INDIANA-20, BELLARMINE-13 NORTHERN KENTUCKY-6, SOUTHERN INDIANA-3 BELLARMINE-9, SOUTHERN INDIANA-2

1983

TROY STATE-6, SOUTHERN INDIANA-0 WRIGHT STATE-8, SOUTHERN INDIANA-7

1989

MANKATO STATE-8, SOUTHERN INDIANA-4 LEWIS-12, SOUTHERN INDIANA-0

1992

SOUTHERN INDIANA-5, SOUTH DAKOTA STATE-1 LEWIS-4, SOUTHERN INDIANA-2 SOUTHERN INDIANA-11, LEWIS-9 LEWIS-5, SOUTHERN INDIANA-4

1993

NORTH DAKOTA-8, SOUTHERN INDIANA-6 SOUTH DAKOTA STATE-7, SOUTHERN INDIANA-3

1994

SOUTHERN INDIANA-7, GRAND VALLEY STATE-6 LEWIS-5, SOUTHERN INDIANA-2 LEWIS-12, SOUTHERN INDIANA-1

UNIVERSITY OF SOUTHERN INDIANA BASEBALL RECORDS 1972-95

| HITT | ING | | MOST | GAMES APPEARANCES | | Most Ru | uns Scored in | an Inning | | |
|--|---|---|--|--|--|--|--|--|--|--|
| | | | Season: | Tim Wirth (1982) | 22 | | . IUPUI (4-12- | _ | | |
| нісн | EST BATTING AVERAGE | | 1 | Mike Fetscher (1992-95) | 68 | | alks in an Inn | | | |
| | BATS OR MORE) | | | (, | | | . Indianapolis (| - | | |
| | Kevin Brown (1993) | .442 | MOST | COMPLETE GAMES | | | alks in a Gam | | | |
| Career: | | .421 | Season: | Todd Krapf (1990) | 9 | 1 | . Kentucky Sta | | | |
| Career. | Dave Schenk (1977-78) | .421 | Career: | Steve Spolyar (1986-89) | 26 | 1 | nning Margin | | | |
| HIGH | EST SLUGGING PERCENTAG | GE (50 AT BATS | | | | | . IUPUI (28-2) | | | |
| OR M | ORE) | | MOST S | SHUTOUTS | | * | | , , | | |
| Season | Dennis Humphrey (1990) | .840 | Season: | Craig Shoobridge (1994) | 3 | SEASO | | | | |
| | Jeff Schulz (1982-83) | .734 | | Gene Whorl (1980) | 3 | 1 0 | Team Batting | | 1995 | .338 |
| | | | Career: | Craig Shoobridge (1993-Prese | | | its in a Season | | 1992 | 552 |
| TOTA | L BASES (50 AT BATS OR MO | | | | | | oubles in a Sea | | 1994 | 112 |
| Game: | Dennis Humphrey (12) vs. UN | M-St. Louis, | MOST S | EAVES | | 1 | riples in a Seas | | 1992 1994 | 24 37 |
| | April 14, 1992 | | 1 | Kirk Traylor (1984) | 6 | | ome Runs in a BIs in a Seasor | | 1994 | 339 |
| | Kevin Brown (1993) | 127 | Scason. | Mike Fetscher (1995) | 6 | | ins Scored in a | | 1993 | 433 |
| Career: | Jason Krack (1992-95) | 411 | Career: | Mike Fetscher (1992-95) | 16 | 1 | alks in a Seaso | | 1986 | 263 |
| | | | Carcer. | white reisener (1992-93) | 10 | | Bats in a Seas | | 1994 | 1720 |
| MOST | AT BATS | | MOCT | STRUKE OUTC | | | olen Bases in a | | 1993 | 121 |
| Game: | Matt Vince (7) vs. St. Joseph's | s, April 24, 1993 | | STRIKE OUTS | C-11 | | 8 | | | 152, .796) |
| Season | : Matt Vince (1992) | 209 | Game: | Mike Fetscher (14) vs. Paine (| college, | 100 | | | , | , |
| Career: | Jason Krack (1992-95) | 721 | | March 14, 1992 | 77 | PITCHI | INC | | | |
| | | | | Mike Fetscher (1993) | 77 | | rikeouts by St | off | 1992 | 274 |
| MOST | | | Career: | Mike Fetscher (1992-95) | 218 | | Team E.R.A. | an | 1980 | 3.35 |
| Game: | Matt Vince (6) vs. St. Joseph's | - | | | | | ames Won | | 1993 | 41 |
| | Stu Sheets (6) vs. Denison, Ma | ay 11, 1994 | MOST | | | | nning Percent | 000 | | .774 (41-12) |
| Season | , , | 80 | Season: | Mike Fetscher (1993 & 1994) | 8 | 4 | Winning Stre | - | 1993 | 12 |
| Career: | Jason Krack (1992-95) | 261 | | Todd Niemeier (1993) | 8 | Longest | winning stre | ак | 1992 | 12 |
| | | | | Greg Orr (1994) | 8 | | | | 1993 | 12 |
| LONG | EST HITTING STREAK: | | 1 | Damon Brown (1992) | 8 | | **** | | | |
| Kevin 1 | Brown, 1993 | 17 Games | | Todd Krapf (1989) | 8 | FIELD | | | | |
| | | | Career: | Todd Niemeier (1992-95) | 2.5 | | itouts in a Sea | | 1994 | 1314 |
| MOST | DOUBLES | | 1 | | | | ssists in a Seas | | 1994 | 579 |
| | Benny Shackelford (1990) | 27 | BEST V | VIN-LOSS PERCENTAGE | | | nances in a Sea | | 1994 | 1991 |
| | Jason Krack (1992-Present) | 56 | (MIN. 5 | DECISIONS PER YEAR) | | Most Do | ouble Plays in | a Season | 1989 | 61 |
| | , | | Season: | Tom Effinger (1980) | 7-0, 1.000 | LINITATE | DEITY OF CO | ALITETETE N. I | INTENT A NI A | DACEDALI |
| | TRIPLES | | | Dennis Humphrey (1991) | 6.0.1.000 | UNIVE | RSITY OF SO | | INDIANA | BASEBALL |
| MOST | | | 1 | Denins Humpiney (1991) | 6-0, 1.000 | DECOR | D THEOLICI | THE VE | DC | |
| | | e April 24 1993 | | Damon Brown (1991) | 6-0, 1.000 | RECOR | D THROUGH | H THE YEA | RS | |
| Game: | Matt Vince (2) vs. St. Joseph's | | Career: | | | | | • | | NWDWIG 6 |
| Game: | Matt Vince (2) vs. St. Joseph's Tom Drake (1992) | 7 | Career: | Damon Brown (1991) | 6-0, 1.000 | YEAR | RECORD | BA | E.R.A. | WINNING % |
| Game: Season | Matt Vince (2) vs. St. Joseph's Tom Drake (1992) Jeff Schulz (1983) | 7 7 | 2 | Damon Brown (1991) | 6-0, 1.000 | YEAR 1971 | RECORD 8 - 7 | BA .304 | E.R.A. 4.92 | .533 |
| Game: Season | Matt Vince (2) vs. St. Joseph's Tom Drake (1992) | 7 | BEST E | Damon Brown (1991) Damon Brown (1991-93) ARNED RUN AVERAGE | 6-0, 1.000 15-1, .938 | YEAR 1971 1972 | RECORD 8 - 7 10 - 14 | BA .304 .241 | E.R.A. 4.92 3.36 | .533 .417 |
| Game: Season Career: | Matt Vince (2) vs. St. Joseph's Tom Drake (1992) Jeff Schulz (1983) Dave Weaver (1981-84) | 7 7 | BEST E Season: | Damon Brown (1991) Damon Brown (1991-93) | 6-0, 1.000 | YEAR 1971 1972 1973 | RECORD 8 - 7 10 - 14 5 - 17 | BA .304 .241 .225 | E.R.A. 4.92 3.36 4.83 | .533 .417 .227 |
| Game: Season Career: MOST | Matt Vince (2) vs. St. Joseph's Tom Drake (1992) Jeff Schulz (1983) Dave Weaver (1981-84) HOME RUNS | 7 7 10 | BEST E Season: | Damon Brown (1991) Damon Brown (1991-93) ARNED RUN AVERAGE Dave Sensenbrenner (1979) | 6-0, 1.000 15-1, .938 | YEAR 1971 1972 1973 1974 | RECORD 8 - 7 10 - 14 5 - 17 18 - 19 | BA .304 .241 .225 .271 | E.R.A. 4.92 3.36 4.83 4.39 | .533 .417 .227 .486 |
| Game: Season Career: | Matt Vince (2) vs. St. Joseph's Tom Drake (1992) Jeff Schulz (1983) Dave Weaver (1981-84) HOME RUNS Dennis Humphrey (3) vs. UM | 7 7 10 | BEST E Season: | Damon Brown (1991) Damon Brown (1991-93) ARNED RUN AVERAGE Dave Sensenbrenner (1979) John Warner (1972-75) | 6-0, 1.000 15-1, .938 | YEAR 1971 1972 1973 1974 1975 | RECORD 8 - 7 10 - 14 5 - 17 18 - 19 8 - 23 | BA .304 .241 .225 .271 .229 | E.R.A. 4.92 3.36 4.83 4.39 5.19 | .533 .417 .227 .486 .258 |
| Game: Season Career: MOST | Matt Vince (2) vs. St. Joseph's Tom Drake (1992) Jeff Schulz (1983) Dave Weaver (1981-84) HOME RUNS Dennis Humphrey (3) vs. UM-April 14, 1992 | 7 7 10 -St. Louis, | BEST E Season: Career: | Damon Brown (1991) Damon Brown (1991-93) ARNED RUN AVERAGE Dave Sensenbrenner (1979) John Warner (1972-75) | 6-0, 1.000 15-1, .938 | YEAR 1971 1972 1973 1974 1975 1976 | RECORD 8 - 7 10 - 14 5 - 17 18 - 19 8 - 23 13 - 34 | BA .304 .241 .225 .271 .229 .243 | E.R.A. 4.92 3.36 4.83 4.39 5.19 5.41 | .533 .417 .227 .486 .258 |
| Game: Season Career: MOST Game: | Matt Vince (2) vs. St. Joseph's Tom Drake (1992) Jeff Schulz (1983) Dave Weaver (1981-84) HOME RUNS Dennis Humphrey (3) vs. UM April 14, 1992 Van Hook (3) vs. Bellarmine, | 7 7 10 -St. Louis, | BEST E Season: Career: FIELD | Damon Brown (1991) Damon Brown (1991-93) ARNED RUN AVERAGE Dave Sensenbrenner (1979) John Warner (1972-75) ING | 6-0, 1.000 15-1, .938 | YEAR 1971 1972 1973 1974 1975 1976 | RECORD 8 - 7 10 - 14 5 - 17 18 - 19 8 - 23 13 - 34 21 - 20 | BA .304 .241 .225 .271 .229 .243 .272 | E.R.A. 4.92 3.36 4.83 4.39 5.19 5.41 3.51 | .533 .417 .227 .486 .258 .277 |
| Game: Season Career: MOST Game: | Matt Vince (2) vs. St. Joseph's Tom Drake (1992) Jeff Schulz (1983) Dave Weaver (1981-84) HOME RUNS Dennis Humphrey (3) vs. UM-April 14, 1992 Van Hook (3) vs. Bellarmine, Kevin Brown (1993) | 7 7 10 -St. Louis, April 27, 1984 14 | BEST E Season: Career: FIELD | Damon Brown (1991) Damon Brown (1991-93) ARNED RUN AVERAGE Dave Sensenbrenner (1979) John Warner (1972-75) ING | 6-0, 1.000 15-1, .938 1.36 2.65 | YEAR 1971 1972 1973 1974 1975 1976 1977 1978 | RECORD 8 - 7 10 - 14 5 - 17 18 - 19 8 - 23 13 - 34 21 - 20 15 - 12 | BA .304 .241 .225 .271 .229 .243 .272 .322 | E.R.A. 4.92 3.36 4.83 4.39 5.19 5.41 3.51 6.13 | .533 .417 .227 .486 .258 .277 .512 |
| Game: Season Career: MOST Game: | Matt Vince (2) vs. St. Joseph's Tom Drake (1992) Jeff Schulz (1983) Dave Weaver (1981-84) HOME RUNS Dennis Humphrey (3) vs. UM-April 14, 1992 Van Hook (3) vs. Bellarmine, Kevin Brown (1993) | 7 7 10 -St. Louis, April 27, 1984 14 | BEST E Season: Career: FIELD | Damon Brown (1991) Damon Brown (1991-93) ARNED RUN AVERAGE Dave Sensenbrenner (1979) John Warner (1972-75) ING TS Jason Krack (19) vs. Northern | 6-0, 1.000 15-1, .938 1.36 2.65 | YEAR 1971 1972 1973 1974 1975 1976 1977 1978 1979! | RECORD 8 - 7 10 - 14 5 - 17 18 - 19 8 - 23 13 - 34 21 - 20 15 - 12 19 - 10 | BA .304 .241 .225 .271 .229 .243 .272 .322 .299 | E.R.A. 4.92 3.36 4.83 4.39 5.19 5.41 3.51 6.13 2.70 | .533 .417 .227 .486 .258 .277 .512 .555 |
| Game: Season Career: MOST Game: Season Career: | Matt Vince (2) vs. St. Joseph's Tom Drake (1992) Jeff Schulz (1983) Dave Weaver (1981-84) HOME RUNS Dennis Humphrey (3) vs. UM April 14, 1992 Van Hook (3) vs. Bellarmine, Kevin Brown (1993) Dennis Humphrey (1988-1992) | 7 7 10 -St. Louis, April 27, 1984 14 | BEST E Season: Career: FIELD PUTOU Game: | Damon Brown (1991) Damon Brown (1991-93) ARNED RUN AVERAGE Dave Sensenbrenner (1979) John Warner (1972-75) ING TS Jason Krack (19) vs. Northern April 23, 1994 | 6-0, 1.000 15-1, .938 1.36 2.65 | YEAR 1971 1972 1973 1974 1975 1976 1977 1978 1979! 1980 | RECORD 8 - 7 10 - 14 5 - 17 18 - 19 8 - 23 13 - 34 21 - 20 15 - 12 19 - 10 25 - 13 | BA .304 .241 .225 .271 .229 .243 .272 .322 .299 .310 | E.R.A. 4.92 3.36 4.83 4.39 5.19 5.41 3.51 6.13 2.70 3.35 | .533 .417 .227 .486 .258 .277 .512 .555 .655 |
| Game: Season Career: MOST Game: Season Career: | Matt Vince (2) vs. St. Joseph's Tom Drake (1992) Jeff Schulz (1983) Dave Weaver (1981-84) HOME RUNS Dennis Humphrey (3) vs. UMApril 14, 1992 Van Hook (3) vs. Bellarmine, Kevin Brown (1993) Dennis Humphrey (1988-1992) RUNS BATTED IN | 7 7 10 -St. Louis, April 27, 1984 14 2) 31 | BEST E Season: Career: FIELD PUTOU Game: | Damon Brown (1991) Damon Brown (1991-93) ARNED RUN AVERAGE Dave Sensenbrenner (1979) John Warner (1972-75) ING TS Jason Krack (19) vs. Northern | 6-0, 1.000 15-1, .938 1.36 2.65 Kentucky, | YEAR 1971 1972 1973 1974 1975 1976 1977 1978 1979! 1980 1981 | RECORD 8 - 7 10 - 14 5 - 17 18 - 19 8 - 23 13 - 34 21 - 20 15 - 12 19 - 10 25 - 13 22 - 23 | BA .304 .241 .225 .271 .229 .243 .272 .322 .299 .310 .297 | E.R.A. 4.92 3.36 4.83 4.39 5.19 5.41 3.51 6.13 2.70 3.35 4.06 | .533 .417 .227 .486 .258 .277 .512 .555 .655 |
| Game: Season Career: MOST Game: Season Career: MOST Game: | Matt Vince (2) vs. St. Joseph's Tom Drake (1992) Jeff Schulz (1983) Dave Weaver (1981-84) HOME RUNS Dennis Humphrey (3) vs. UM-April 14, 1992 Van Hook (3) vs. Bellarmine, Kevin Brown (1993) Dennis Humphrey (1988-1992) RUNS BATTED IN Van Hook (8) vs. Bellarmine, | 7 7 10 -St. Louis, April 27, 1984 14 2) 31 | BEST E Season: Career: FIELD PUTOU Game: Season: | Damon Brown (1991) Damon Brown (1991-93) ARNED RUN AVERAGE Dave Sensenbrenner (1979) John Warner (1972-75) ING TS Jason Krack (19) vs. Northern April 23, 1994 Jason Krack (1994) | 6-0, 1.000 15-1, .938 1.36 2.65 | YEAR 1971 1972 1973 1974 1975 1976 1977 1978 1979! 1980 1981 1982 | RECORD 8 - 7 10 - 14 5 - 17 18 - 19 8 - 23 13 - 34 21 - 20 15 - 12 19 - 10 25 - 13 22 - 23 17 - 30 | BA .304 .241 .225 .271 .229 .243 .272 .322 .299 .310 .297 .275 | E.R.A. 4.92 3.36 4.83 4.39 5.19 5.41 3.51 6.13 2.70 3.35 4.06 5.93 | .533 .417 .227 .486 .258 .277 .512 .555 .655 .658 .489 |
| Game: Season Career: MOST Game: Season Career: MOST Game: Season | Matt Vince (2) vs. St. Joseph's Tom Drake (1992) Jeff Schulz (1983) Dave Weaver (1981-84) HOME RUNS Dennis Humphrey (3) vs. UMApril 14, 1992 Van Hook (3) vs. Bellarmine, Kevin Brown (1993) Dennis Humphrey (1988-1992) RUNS BATTED IN Van Hook (8) vs. Bellarmine, Jason Krack (1994) | 7 7 7 10 -St. Louis, April 27, 1984 14 2) 31 April 27, 1984 64 | BEST E Season: Career: FIELD PUTOU Game: Season: Career: | Damon Brown (1991) Damon Brown (1991-93) ARNED RUN AVERAGE Dave Sensenbrenner (1979) John Warner (1972-75) ING TS Jason Krack (19) vs. Northern April 23, 1994 Jason Krack (1994) Brian Maurer (1990-93) | 6-0, 1.000 15-1, .938 1.36 2.65 Kentucky, | YEAR 1971 1972 1973 1974 1975 1976 1977 1978 1979! 1980 1981 1982 1983!/* | RECORD 8 - 7 10 - 14 5 - 17 18 - 19 8 - 23 13 - 34 21 - 20 15 - 12 19 - 10 25 - 13 22 - 23 17 - 30 16 - 18 | BA .304 .241 .225 .271 .229 .243 .272 .322 .299 .310 .297 .275 .298 | E.R.A. 4.92 3.36 4.83 4.39 5.19 5.41 3.51 6.13 2.70 3.35 4.06 5.93 5.36 | .533 .417 .227 .486 .258 .277 .512 .555 .655 .658 .489 .333 .471 |
| Game: Season Career: MOST Game: Season Career: MOST Game: | Matt Vince (2) vs. St. Joseph's Tom Drake (1992) Jeff Schulz (1983) Dave Weaver (1981-84) HOME RUNS Dennis Humphrey (3) vs. UMApril 14, 1992 Van Hook (3) vs. Bellarmine, Kevin Brown (1993) Dennis Humphrey (1988-1992) RUNS BATTED IN Van Hook (8) vs. Bellarmine, Jason Krack (1994) | 7 7 10 -St. Louis, April 27, 1984 14 2) 31 | BEST E Season: Career: FIELD PUTOU Game: Season: Career: | Damon Brown (1991) Damon Brown (1991-93) ARNED RUN AVERAGE Dave Sensenbrenner (1979) John Warner (1972-75) ING TS Jason Krack (19) vs. Northern April 23, 1994 Jason Krack (1994) Brian Maurer (1990-93) | 6-0, 1.000 15-1, .938 1.36 2.65 Kentucky, 485 1618 | YEAR 1971 1972 1973 1974 1975 1976 1977 1978 1979! 1980 1981 1982 1983!/* | RECORD 8 - 7 10 - 14 5 - 17 18 - 19 8 - 23 13 - 34 21 - 20 15 - 12 19 - 10 25 - 13 22 - 23 17 - 30 16 - 18 13 - 10 | BA .304 .241 .225 .271 .229 .243 .272 .322 .299 .310 .297 .275 .298 .322 | E.R.A. 4.92 3.36 4.83 4.39 5.19 5.41 3.51 6.13 2.70 3.35 4.06 5.93 5.36 8.36 | .533 .417 .227 .486 .258 .277 .512 .555 .655 .658 .489 .333 .471 |
| Game: Season Career: MOST Game: Season Career: Season Career: | Matt Vince (2) vs. St. Joseph's Tom Drake (1992) Jeff Schulz (1983) Dave Weaver (1981-84) HOME RUNS Dennis Humphrey (3) vs. UM. April 14, 1992 Van Hook (3) vs. Bellarmine, Kevin Brown (1993) Dennis Humphrey (1988-1992) RUNS BATTED IN Van Hook (8) vs. Bellarmine, Jason Krack (1994) Jason Krack (1992-95) | 7 7 7 10 -St. Louis, April 27, 1984 14 2) 31 April 27, 1984 64 | BEST E Season: Career: FIELD PUTOU Game: Season: Career: ASSIST Game: | Damon Brown (1991) Damon Brown (1991-93) ARNED RUN AVERAGE Dave Sensenbrenner (1979) John Warner (1972-75) ING TS Jason Krack (19) vs. Northern April 23, 1994 Jason Krack (1994) Brian Maurer (1990-93) S Tom Drake (7) vs. Bellarmine | 6-0, 1.000 15-1, .938 1.36 2.65 Kentucky, 485 1618 | YEAR 1971 1972 1973 1974 1975 1976 1977 1978 1979! 1980 1981 1982 1983!/* | RECORD 8 - 7 10 - 14 5 - 17 18 - 19 8 - 23 13 - 34 21 - 20 15 - 12 19 - 10 25 - 13 22 - 23 17 - 30 16 - 18 13 - 10 21 - 17 | BA .304 .241 .225 .271 .229 .243 .272 .322 .299 .310 .297 .275 .298 .322 .333 | E.R.A. 4.92 3.36 4.83 4.39 5.19 5.41 3.51 6.13 2.70 3.35 4.06 5.93 5.36 8.36 4.45 | .533 .417 .227 .486 .258 .277 .512 .555 .655 .658 .489 .333 .471 .565 |
| Game: Season Career: MOST Game: Season Career: Season Career: | Matt Vince (2) vs. St. Joseph's Tom Drake (1992) Jeff Schulz (1983) Dave Weaver (1981-84) HOME RUNS Dennis Humphrey (3) vs. UM. April 14, 1992 Van Hook (3) vs. Bellarmine, Kevin Brown (1993) Dennis Humphrey (1988-1992) RUNS BATTED IN Van Hook (8) vs. Bellarmine, Jason Krack (1994) Jason Krack (1992-95) STOLEN BASES | 7 7 7 10 -St. Louis, April 27, 1984 14 2) 31 April 27, 1984 64 199 | BEST E Season: Career: FIELD PUTOU Game: Season: Career: ASSIST Game: Season: | Damon Brown (1991) Damon Brown (1991-93) ARNED RUN AVERAGE Dave Sensenbrenner (1979) John Warner (1972-75) ING TS Jason Krack (19) vs. Northern April 23, 1994 Jason Krack (1994) Brian Maurer (1990-93) S Tom Drake (7) vs. Bellarmine Tom Drake (1989) | 6-0, 1.000 15-1, .938 1.36 2.65 Kentucky, 485 1618 , April 24, 1992 140 | YEAR 1971 1972 1973 1974 1975 1976 1977 1978 1979! 1980 1981 1982 1983!/* 1984 1985* 1986 | RECORD 8 - 7 10 - 14 5 - 17 18 - 19 8 - 23 13 - 34 21 - 20 15 - 12 19 - 10 25 - 13 22 - 23 17 - 30 16 - 18 13 - 10 21 - 17 23 - 29 | BA .304 .241 .225 .271 .229 .243 .272 .322 .299 .310 .297 .275 .298 .322 .333 .309 | E.R.A. 4.92 3.36 4.83 4.39 5.19 5.41 3.51 6.13 2.70 3.35 4.06 5.93 5.36 8.36 4.45 6.66 | .533 .417 .227 .486 .258 .277 .512 .555 .655 .658 .489 .333 .471 .565 .552 |
| Game: Season Career: MOST Game: Season Career: Season Career: | Matt Vince (2) vs. St. Joseph's Tom Drake (1992) Jeff Schulz (1983) Dave Weaver (1981-84) HOME RUNS Dennis Humphrey (3) vs. UM April 14, 1992 Van Hook (3) vs. Bellarmine, Kevin Brown (1993) Dennis Humphrey (1988-1992) RUNS BATTED IN Van Hook (8) vs. Bellarmine, Jason Krack (1994) Jason Krack (1994) Jason Krack (1992-95) STOLEN BASES Todd Deweese (4) vs. Savanna | 7 7 7 10 -St. Louis, April 27, 1984 14 2) 31 April 27, 1984 64 199 | BEST E Season: Career: FIELD PUTOU Game: Season: Career: ASSIST Game: | Damon Brown (1991) Damon Brown (1991-93) ARNED RUN AVERAGE Dave Sensenbrenner (1979) John Warner (1972-75) ING TS Jason Krack (19) vs. Northern April 23, 1994 Jason Krack (1994) Brian Maurer (1990-93) S Tom Drake (7) vs. Bellarmine | 6-0, 1.000 15-1, .938 1.36 2.65 Kentucky, 485 1618 | YEAR 1971 1972 1973 1974 1975 1976 1977 1978 1979! 1980 1981 1982 1983!/* 1984 1985* 1986 1987 | RECORD 8 - 7 10 - 14 5 - 17 18 - 19 8 - 23 13 - 34 21 - 20 15 - 12 19 - 10 25 - 13 22 - 23 17 - 30 16 - 18 13 - 10 21 - 17 23 - 29 17 - 22 | BA .304 .241 .225 .271 .229 .243 .272 .322 .299 .310 .297 .275 .298 .322 .333 .309 .296 | E.R.A. 4.92 3.36 4.83 4.39 5.19 5.41 3.51 6.13 2.70 3.35 4.06 5.93 5.36 8.36 4.45 6.66 5.64 | .533 .417 .227 .486 .258 .277 .512 .555 .655 .658 .489 .333 .471 .565 .552 .442 |
| Game: Season Career: MOST Game: Season Career: MOST Game: Season Career: | Matt Vince (2) vs. St. Joseph's Tom Drake (1992) Jeff Schulz (1983) Dave Weaver (1981-84) HOME RUNS Dennis Humphrey (3) vs. UMApril 14, 1992 Van Hook (3) vs. Bellarmine, Kevin Brown (1993) Dennis Humphrey (1988-1992) RUNS BATTED IN Van Hook (8) vs. Bellarmine, Jason Krack (1994) Jason Krack (1992-95) STOLEN BASES Todd Deweese (4) vs. Savannamarch 14, 1990 | 7 7 7 10 -St. Louis, April 27, 1984 14 2) 31 April 27, 1984 64 199 ah State | BEST E Season: Career: FIELD PUTOU Game: Season: Career: ASSIST Game: Season: Career: | Damon Brown (1991) Damon Brown (1991-93) ARNED RUN AVERAGE Dave Sensenbrenner (1979) John Warner (1972-75) ING TS Jason Krack (19) vs. Northern April 23, 1994 Jason Krack (1994) Brian Maurer (1990-93) S Tom Drake (7) vs. Bellarmine Tom Drake (1989) Tom Drake (1989-92) | 6-0, 1.000 15-1, .938 1.36 2.65 Kentucky, 485 1618 , April 24, 1992 140 | YEAR 1971 1972 1973 1974 1975 1976 1977 1978 1979! 1980 1981 1982 1983!/* 1985* 1986 1987 1988 | RECORD 8 - 7 10 - 14 5 - 17 18 - 19 8 - 23 13 - 34 21 - 20 15 - 12 19 - 10 25 - 13 22 - 23 17 - 30 16 - 18 13 - 10 21 - 17 23 - 29 17 - 22 23 - 25 | BA .304 .241 .225 .271 .229 .243 .272 .322 .299 .310 .297 .275 .298 .322 .333 .309 .296 .309 | E.R.A. 4.92 3.36 4.83 4.39 5.19 5.41 3.51 6.13 2.70 3.35 4.06 5.93 5.36 8.36 4.45 6.66 5.64 5.30 | .533 .417 .227 .486 .258 .277 .512 .555 .655 .658 .489 .333 .471 .565 .552 .442 |
| Game: Season Career: MOST Game: Season Career: MOST Game: Season Career: Season Career: Season | Matt Vince (2) vs. St. Joseph's Tom Drake (1992) Jeff Schulz (1983) Dave Weaver (1981-84) HOME RUNS Dennis Humphrey (3) vs. UMApril 14, 1992 Van Hook (3) vs. Bellarmine, Kevin Brown (1993) Dennis Humphrey (1988-1992) RUNS BATTED IN Van Hook (8) vs. Bellarmine, Jason Krack (1994) Jason Krack (1994) Jason Krack (1992-95) STOLEN BASES Todd Deweese (4) vs. Savanna March 14, 1990 Todd Deweese (1989) | 7 7 7 10 -St. Louis, April 27, 1984 14 2) 31 April 27, 1984 64 199 ah State 35 | BEST E Season: Career: FIELD PUTOU Game: Season: Career: ASSIST Game: Season: Career: | Damon Brown (1991) Damon Brown (1991-93) ARNED RUN AVERAGE Dave Sensenbrenner (1979) John Warner (1972-75) ING TS Jason Krack (19) vs. Northern April 23, 1994 Jason Krack (1994) Brian Maurer (1990-93) S Tom Drake (7) vs. Bellarmine Tom Drake (1989) | 6-0, 1.000 15-1, .938 1.36 2.65 Kentucky, 485 1618 , April 24, 1992 140 | YEAR 1971 1972 1973 1974 1975 1976 1977 1978 1979! 1980 1981 1982 1983!/* 1984 1985* 1986 1987 1988 1989! | RECORD 8 - 7 10 - 14 5 - 17 18 - 19 8 - 23 13 - 34 21 - 20 15 - 12 19 - 10 25 - 13 22 - 23 17 - 30 16 - 18 13 - 10 21 - 17 23 - 29 17 - 22 23 - 25 30 - 21 | BA .304 .241 .225 .271 .229 .243 .272 .322 .299 .310 .297 .275 .298 .322 .333 .309 .296 .309 .302 | E.R.A. 4.92 3.36 4.83 4.39 5.19 5.41 3.51 6.13 2.70 3.35 4.06 5.93 5.36 4.45 6.66 5.64 5.30 5.10 | .533 .417 .227 .486 .258 .277 .512 .555 .655 .658 .489 .333 .471 .565 .552 .442 .436 .480 |
| Game: Season Career: MOST Game: Season Career: MOST Game: Season Career: | Matt Vince (2) vs. St. Joseph's Tom Drake (1992) Jeff Schulz (1983) Dave Weaver (1981-84) HOME RUNS Dennis Humphrey (3) vs. UMApril 14, 1992 Van Hook (3) vs. Bellarmine, Kevin Brown (1993) Dennis Humphrey (1988-1992) RUNS BATTED IN Van Hook (8) vs. Bellarmine, Jason Krack (1994) Jason Krack (1994) Jason Krack (1992-95) STOLEN BASES Todd Deweese (4) vs. Savanna March 14, 1990 Todd Deweese (1989) | 7 7 7 10 -St. Louis, April 27, 1984 14 2) 31 April 27, 1984 64 199 ah State | BEST E Season: Career: FIELD PUTOU Game: Season: Career: ASSIST Game: Season: Career: | Damon Brown (1991) Damon Brown (1991-93) ARNED RUN AVERAGE Dave Sensenbrenner (1979) John Warner (1972-75) ING TS Jason Krack (19) vs. Northern April 23, 1994 Jason Krack (1994) Brian Maurer (1990-93) S Tom Drake (7) vs. Bellarmine Tom Drake (1989) Tom Drake (1989-92) CAM RECORDS | 6-0, 1.000 15-1, .938 1.36 2.65 Kentucky, 485 1618 , April 24, 1992 140 | YEAR 1971 1972 1973 1974 1975 1976 1977 1978 1979! 1980 1981 1982 1983!/* 1984 1985* 1987 1988 1989! 1990 | RECORD 8 - 7 10 - 14 5 - 17 18 - 19 8 - 23 13 - 34 21 - 20 15 - 12 19 - 10 25 - 13 22 - 23 17 - 30 16 - 18 13 - 10 21 - 17 23 - 29 17 - 22 23 - 25 30 - 21 25 - 22 | BA .304 .241 .225 .271 .229 .243 .272 .322 .299 .310 .297 .275 .298 .322 .333 .309 .296 .309 .302 .298 | E.R.A. 4.92 3.36 4.83 4.39 5.19 5.41 3.51 6.13 2.70 3.35 4.06 5.93 5.36 8.36 4.45 6.66 5.64 5.30 5.10 5.48 | .533 .417 .227 .486 .258 .277 .512 .555 .655 .658 .489 .333 .471 .565 .552 .442 .436 .480 |
| Game: Season Career: MOST Game: Season Career: MOST Game: Season Career: Season Career: Season | Matt Vince (2) vs. St. Joseph's Tom Drake (1992) Jeff Schulz (1983) Dave Weaver (1981-84) HOME RUNS Dennis Humphrey (3) vs. UMApril 14, 1992 Van Hook (3) vs. Bellarmine, Kevin Brown (1993) Dennis Humphrey (1988-1992) RUNS BATTED IN Van Hook (8) vs. Bellarmine, Jason Krack (1994) Jason Krack (1994) Jason Krack (1992-95) STOLEN BASES Todd Deweese (4) vs. Savanna March 14, 1990 Todd Deweese (1989) | 7 7 7 10 -St. Louis, April 27, 1984 14 2) 31 April 27, 1984 64 199 ah State 35 | BEST E Season: Career: FIELD PUTOU Game: Season: Career: ASSIST Game: Season: Career: USI TE | Damon Brown (1991) Damon Brown (1991-93) ARNED RUN AVERAGE Dave Sensenbrenner (1979) John Warner (1972-75) ING TS Jason Krack (19) vs. Northern April 23, 1994 Jason Krack (1994) Brian Maurer (1990-93) S Tom Drake (7) vs. Bellarmine Tom Drake (1989) Tom Drake (1989-92) CAM RECORDS | 6-0, 1.000 15-1, .938 1.36 2.65 Kentucky, 485 1618 , April 24, 1992 140 | YEAR 1971 1972 1973 1974 1975 1976 1977 1978 1979! 1980 1981 1982 1983!/* 1984 1985* 1986 1987 1988 1989! 1990 1991 | RECORD 8 - 7 10 - 14 5 - 17 18 - 19 8 - 23 13 - 34 21 - 20 15 - 12 19 - 10 25 - 13 22 - 23 17 - 30 16 - 18 13 - 10 21 - 17 23 - 29 17 - 22 23 - 25 30 - 21 25 - 22 32 - 21 | BA .304 .241 .225 .271 .229 .243 .272 .322 .299 .310 .297 .275 .298 .322 .333 .309 .296 .309 .302 .298 .307 | E.R.A. 4.92 3.36 4.83 4.39 5.19 5.41 3.51 6.13 2.70 3.35 4.06 5.93 5.36 8.36 4.45 6.66 5.64 5.30 5.10 5.48 4.51 | .533 .417 .227 .486 .258 .277 .512 .555 .655 .658 .489 .333 .471 .565 .552 .442 .436 .480 .588 |
| Game: Season Career: MOST Game: Season Career: MOST Game: Season Career: | Matt Vince (2) vs. St. Joseph's Tom Drake (1992) Jeff Schulz (1983) Dave Weaver (1981-84) HOME RUNS Dennis Humphrey (3) vs. UMApril 14, 1992 Van Hook (3) vs. Bellarmine, Kevin Brown (1993) Dennis Humphrey (1988-1992) RUNS BATTED IN Van Hook (8) vs. Bellarmine, Jason Krack (1994) Jason Krack (1994) Jason Krack (1992-95) STOLEN BASES Todd Deweese (4) vs. Savanna March 14, 1990 Todd Deweese (1989) | 7 7 7 10 -St. Louis, April 27, 1984 14 2) 31 April 27, 1984 64 199 ah State 35 | BEST E Season: Career: FIELD PUTOU Game: Season: Career: ASSIST Game: Season: Career: USI TE | Damon Brown (1991) Damon Brown (1991-93) ARNED RUN AVERAGE Dave Sensenbrenner (1979) John Warner (1972-75) ING TS Jason Krack (19) vs. Northern April 23, 1994 Jason Krack (1994) Brian Maurer (1990-93) S Tom Drake (7) vs. Bellarmine Tom Drake (1989) Tom Drake (1989-92) CAM RECORDS G G AND GAME: | 6-0, 1.000 15-1, .938 1.36 2.65 Kentucky, 485 1618 , April 24, 1992 140 | YEAR 1971 1972 1973 1974 1975 1976 1977 1978 1979! 1980 1981 1982 1983!/* 1984 1985* 1986 1987 1988 1989! 1990 1991 1992!# | RECORD 8 - 7 10 - 14 5 - 17 18 - 19 8 - 23 13 - 34 21 - 20 15 - 12 19 - 10 25 - 13 22 - 23 17 - 30 16 - 18 13 - 10 21 - 17 23 - 29 17 - 22 23 - 25 30 - 21 25 - 22 32 - 21 40 - 19 | BA .304 .241 .225 .271 .229 .243 .272 .322 .299 .310 .297 .275 .298 .322 .333 .309 .296 .309 .302 .298 .307 .325 | E.R.A. 4.92 3.36 4.83 4.39 5.19 5.41 3.51 6.13 2.70 3.35 4.06 5.93 5.36 8.36 4.45 6.66 5.64 5.30 5.10 5.48 4.51 4.06 | .533 .417 .227 .486 .258 .277 .512 .555 .655 .658 .489 .333 .471 .565 .552 .442 .436 .480 .588 .521 |
| Game: Season Career: MOST Game: Season Career: MOST Game: Season Career: | Matt Vince (2) vs. St. Joseph's Tom Drake (1992) Jeff Schulz (1983) Dave Weaver (1981-84) HOME RUNS Dennis Humphrey (3) vs. UMApril 14, 1992 Van Hook (3) vs. Bellarmine, Kevin Brown (1993) Dennis Humphrey (1988-1992) RUNS BATTED IN Van Hook (8) vs. Bellarmine, Jason Krack (1994) Jason Krack (1994) Jason Krack (1992-95) STOLEN BASES Todd Deweese (4) vs. Savannamarch 14, 1990 Todd Deweese (1989) Matt Vince (1992-94) | 7 7 7 10 -St. Louis, April 27, 1984 14 2) 31 April 27, 1984 64 199 ah State 35 86 | BEST E Season: Career: FIELD PUTOU Game: Season: Career: ASSIST Game: Season: Career: USI TE HITTIN INNING Most Hi | Damon Brown (1991) Damon Brown (1991-93) ARNED RUN AVERAGE Dave Sensenbrenner (1979) John Warner (1972-75) ING TS Jason Krack (19) vs. Northern April 23, 1994 Jason Krack (1994) Brian Maurer (1990-93) S Tom Drake (7) vs. Bellarmine Tom Drake (1989) Tom Drake (1989-92) CAM RECORDS G G AND GAME: ts in a Game | 6-0, 1.000 15-1, .938 1.36 2.65 Kentucky, 485 1618 , April 24, 1992 140 | YEAR 1971 1972 1973 1974 1975 1976 1977 1978 1979! 1980 1981 1982 1983!/* 1984 1985* 1986 1987 1988 1989! 1990 1991 1992!# 1993!#* | RECORD 8 - 7 10 - 14 5 - 17 18 - 19 8 - 23 13 - 34 21 - 20 15 - 12 19 - 10 25 - 13 22 - 23 17 - 30 16 - 18 13 - 10 21 - 17 23 - 29 17 - 22 23 - 25 30 - 21 25 - 22 32 - 21 40 - 19 41 - 12 | BA .304 .241 .225 .271 .229 .243 .272 .322 .299 .310 .297 .275 .298 .322 .333 .309 .296 .309 .302 .298 .307 .325 .333 | E.R.A. 4.92 3.36 4.83 4.39 5.19 5.41 3.51 6.13 2.70 3.35 4.06 5.93 5.36 8.36 4.45 6.66 5.64 5.30 5.10 5.48 4.51 4.06 3.89 | .533 .417 .227 .486 .258 .277 .512 .555 .655 .658 .489 .333 .471 .565 .552 .442 .436 .480 .588 .521 .602 |
| Game: Season Career: MOST Game: Season Career: MOST Game: Season Career: MOST Game: MOST Game: MOST Game: MOST Game: MOST Game: | Matt Vince (2) vs. St. Joseph's Tom Drake (1992) Jeff Schulz (1983) Dave Weaver (1981-84) HOME RUNS Dennis Humphrey (3) vs. UMAPII 14, 1992 Van Hook (3) vs. Bellarmine, Kevin Brown (1993) Dennis Humphrey (1988-1992) RUNS BATTED IN Van Hook (8) vs. Bellarmine, Jason Krack (1994) Jason Krack (1994) Jason Krack (1992-95) STOLEN BASES Todd Deweese (4) vs. SavannaMarch 14, 1990 Todd Deweese (1989) Matt Vince (1992-94) WALKS Eight Players with (3) Each in | 7 7 7 10 -St. Louis, April 27, 1984 14 2) 31 April 27, 1984 64 199 ah State 35 86 | BEST E Season: Career: FIELD PUTOU Game: Season: Career: ASSIST Game: Season: Career: USI TE HITTIN INNING Most Hi 28 vs | Damon Brown (1991) Damon Brown (1991-93) ARNED RUN AVERAGE Dave Sensenbrenner (1979) John Warner (1972-75) ING TS Jason Krack (19) vs. Northern April 23, 1994 Jason Krack (1994) Brian Maurer (1990-93) S Tom Drake (7) vs. Bellarmine Tom Drake (1989) Tom Drake (1989) Tom Drake (1989-92) CAM RECORDS G AND GAME: ts in a Game St. Joseph's (4-24-93) | 6-0, 1.000 15-1, .938 1.36 2.65 Kentucky, 485 1618 , April 24, 1992 140 451 | YEAR 1971 1972 1973 1974 1975 1976 1977 1978 1979! 1980 1981 1982 1983!/* 1984 1985* 1986 1987 1988 1989! 1990 1991 1992!# 1993!#* | RECORD 8 - 7 10 - 14 5 - 17 18 - 19 8 - 23 13 - 34 21 - 20 15 - 12 19 - 10 25 - 13 22 - 23 17 - 30 16 - 18 13 - 10 21 - 17 23 - 29 17 - 22 23 - 25 30 - 21 25 - 22 32 - 21 40 - 19 41 - 12 36 - 19 | BA .304 .241 .225 .271 .229 .243 .272 .322 .299 .310 .297 .275 .298 .322 .333 .309 .296 .309 .302 .298 .307 .325 .333 .303 | E.R.A. 4.92 3.36 4.83 4.39 5.19 5.41 3.51 6.13 2.70 3.35 4.06 5.93 5.36 8.36 4.45 6.66 5.64 5.30 5.10 5.48 4.51 4.06 3.89 4.47 | .533 .417 .227 .486 .258 .277 .512 .555 .655 .658 .489 .333 .471 .565 .552 .442 .436 .480 .588 .521 .602 .678 .774 |
| Game: Season Career: MOST Game: Season Career: MOST Game: Season Career: MOST Game: Season Career: MOST Game: | Matt Vince (2) vs. St. Joseph's Tom Drake (1992) Jeff Schulz (1983) Dave Weaver (1981-84) HOME RUNS Dennis Humphrey (3) vs. UMApril 14, 1992 Van Hook (3) vs. Bellarmine, Kevin Brown (1993) Dennis Humphrey (1988-1992) RUNS BATTED IN Van Hook (8) vs. Bellarmine, Jason Krack (1994) Jason Krack (1994) Jason Krack (1992-95) STOLEN BASES Todd Deweese (4) vs. Savannamarch 14, 1990 Todd Deweese (1989) Matt Vince (1992-94) WALKS Eight Players with (3) Each interpretable (1986) | 7 7 7 10 -St. Louis, April 27, 1984 14 2) 31 April 27, 1984 64 199 ah State 35 86 | BEST E Season: Career: FIELD PUTOU Game: Season: Career: ASSIST Game: Season: Career: USI TE HITTIN INNING Most Hi 28 vs Most Co | Damon Brown (1991) Damon Brown (1991-93) ARNED RUN AVERAGE Dave Sensenbrenner (1979) John Warner (1972-75) ING TS Jason Krack (19) vs. Northern April 23, 1994 Jason Krack (1994) Brian Maurer (1990-93) S Tom Drake (7) vs. Bellarmine Tom Drake (1989) Tom Drake (1989) Tom Drake (1989-92) CAM RECORDS G AND GAME: ts in a Game St. Joseph's (4-24-93) Onsecutive Batters to Reach Ba | 6-0, 1.000 15-1, .938 1.36 2.65 Kentucky, 485 1618 , April 24, 1992 140 451 | YEAR 1971 1972 1973 1974 1975 1976 1977 1978 1979! 1980 1981 1982 1983!/* 1984 1985* 1986 1987 1988 1989! 1990 1991 1992!# 1993!#* 1994! | RECORD 8 - 7 10 - 14 5 - 17 18 - 19 8 - 23 13 - 34 21 - 20 15 - 12 19 - 10 25 - 13 22 - 23 17 - 30 16 - 18 13 - 10 21 - 17 23 - 29 17 - 22 23 - 25 30 - 21 25 - 22 32 - 21 40 - 19 41 - 12 36 - 19 29 - 23 | BA .304 .241 .225 .271 .229 .243 .272 .322 .299 .310 .297 .275 .298 .322 .333 .309 .296 .309 .302 .298 .307 .325 .333 | E.R.A. 4.92 3.36 4.83 4.39 5.19 5.41 3.51 6.13 2.70 3.35 4.06 5.93 5.36 8.36 4.45 6.66 5.64 5.30 5.10 5.48 4.51 4.06 3.89 | .533 .417 .227 .486 .258 .277 .512 .555 .655 .658 .489 .333 .471 .565 .552 .442 .436 .480 .588 .521 .602 .678 .774 |
| Game: Season Career: MOST Game: Season Career: MOST Game: Season Career: MOST Game: Season Career: | Matt Vince (2) vs. St. Joseph's Tom Drake (1992) Jeff Schulz (1983) Dave Weaver (1981-84) HOME RUNS Dennis Humphrey (3) vs. UMApril 14, 1992 Van Hook (3) vs. Bellarmine, Kevin Brown (1993) Dennis Humphrey (1988-1992) RUNS BATTED IN Van Hook (8) vs. Bellarmine, Jason Krack (1994) Jason Krack (1994) Jason Krack (1992-95) STOLEN BASES Todd Deweese (4) vs. Savannamarch 14, 1990 Todd Deweese (1989) Matt Vince (1992-94) WALKS Eight Players with (3) Each interpretable (1986) | 7 7 7 10 -St. Louis, April 27, 1984 14 2) 31 April 27, 1984 64 199 ah State 35 86 | BEST E Season: Career: FIELD PUTOU Game: Season: Career: ASSIST Game: Season: Career: USI TE HITTIN INNING Most Hi 28 vs Most Cc 13 vs | Damon Brown (1991) Damon Brown (1991-93) ARNED RUN AVERAGE Dave Sensenbrenner (1979) John Warner (1972-75) ING TS Jason Krack (19) vs. Northern April 23, 1994 Jason Krack (1994) Brian Maurer (1990-93) S Tom Drake (7) vs. Bellarmine Tom Drake (1989) Tom Drake (1989) Tom Drake (1989-92) CAM RECORDS G AND GAME: ts in a Game St. Joseph's (4-24-93) Insecutive Batters to Reach Bat Oakland City (3-31-92) | 6-0, 1.000 15-1, .938 1.36 2.65 Kentucky, 485 1618 , April 24, 1992 140 451 | YEAR 1971 1972 1973 1974 1975 1976 1977 1978 1979! 1980 1981 1982 1983!/* 1986 1987 1988 1989! 1990 1991 1992!# 1993!#* 1994! 1995 TOTAL | RECORD 8 - 7 10 - 14 5 - 17 18 - 19 8 - 23 13 - 34 21 - 20 15 - 12 19 - 10 25 - 13 22 - 23 17 - 30 16 - 18 13 - 10 21 - 17 23 - 29 17 - 22 23 - 25 30 - 21 25 - 22 32 - 21 40 - 19 41 - 12 36 - 19 29 - 23 527-480 | BA .304 .241 .225 .271 .229 .243 .272 .322 .299 .310 .297 .275 .298 .322 .333 .309 .296 .309 .302 .298 .307 .325 .333 .303 .338 | E.R.A. 4.92 3.36 4.83 4.39 5.19 5.41 3.51 6.13 2.70 3.35 4.06 5.93 5.36 8.36 4.45 6.66 5.64 5.30 5.10 5.48 4.51 4.06 3.89 4.47 | .533 .417 .227 .486 .258 .277 .512 .555 .655 .658 .489 .333 .471 .565 .552 .442 .436 .480 .588 .521 .602 .678 .774 |
| Game: Season Career: MOST Game: Season Career: MOST Game: Season Career: MOST Game: Season Career: | Matt Vince (2) vs. St. Joseph's Tom Drake (1992) Jeff Schulz (1983) Dave Weaver (1981-84) HOME RUNS Dennis Humphrey (3) vs. UMApril 14, 1992 Van Hook (3) vs. Bellarmine, Kevin Brown (1993) Dennis Humphrey (1988-1992) RUNS BATTED IN Van Hook (8) vs. Bellarmine, Jason Krack (1994) Jason Krack (1992-95) STOLEN BASES Todd Deweese (4) vs. Savanna March 14, 1990 Todd Deweese (1989) Matt Vince (1992-94) WALKS Eight Players with (3) Each in Mark Larue (1986) Keith Ayres (1985-88) | 7 7 7 10 -St. Louis, April 27, 1984 14 2) 31 April 27, 1984 64 199 ah State 35 86 | BEST E Season: Career: FIELD PUTOU Game: Season: Career: ASSIST Game: Season: Career: USI TE HITTIN INNING Most Hi 28 vs Most CC 13 vs 13 vs | Damon Brown (1991) Damon Brown (1991-93) ARNED RUN AVERAGE Dave Sensenbrenner (1979) John Warner (1972-75) ING TS Jason Krack (19) vs. Northern April 23, 1994 Jason Krack (1994) Brian Maurer (1990-93) S Tom Drake (7) vs. Bellarmine Tom Drake (1989) Tom Drake (1989) Tom Drake (1989-92) CAM RECORDS G AND GAME: ts in a Game St. Joseph's (4-24-93) Insecutive Batters to Reach | 6-0, 1.000 15-1, .938 1.36 2.65 Kentucky, 485 1618 , April 24, 1992 140 451 | YEAR 1971 1972 1973 1974 1975 1976 1977 1978 1979! 1980 1981 1982 1983!/* 1986 1987 1988 1989! 1990 1991 1992!# 1993!#* 1994! 1995 TOTAL !NCAA | RECORD 8 - 7 10 - 14 5 - 17 18 - 19 8 - 23 13 - 34 21 - 20 15 - 12 19 - 10 25 - 13 22 - 23 17 - 30 16 - 18 13 - 10 21 - 17 23 - 29 17 - 22 23 - 25 30 - 21 25 - 22 32 - 21 40 - 19 41 - 12 36 - 19 29 - 23 527-480 Tournament Bi | BA .304 .241 .225 .271 .229 .243 .272 .322 .299 .310 .297 .275 .298 .322 .333 .309 .296 .309 .302 .298 .307 .325 .333 .303 .338 .303 .338 | E.R.A. 4.92 3.36 4.83 4.39 5.19 5.41 3.51 6.13 2.70 3.35 4.06 5.93 5.36 8.36 4.45 6.66 5.64 5.30 5.10 5.48 4.51 4.06 3.89 4.47 | .533 .417 .227 .486 .258 .277 .512 .555 .655 .658 .489 .333 .471 .565 .552 .442 .436 .480 .588 .521 .602 .678 .774 |
| Game: Season Career: MOST Game: Season Career: MOST Game: Season Career: MOST Game: Season Career: Career: | Matt Vince (2) vs. St. Joseph's Tom Drake (1992) Jeff Schulz (1983) Dave Weaver (1981-84) HOME RUNS Dennis Humphrey (3) vs. UMApril 14, 1992 Van Hook (3) vs. Bellarmine, Kevin Brown (1993) Dennis Humphrey (1988-1992) RUNS BATTED IN Van Hook (8) vs. Bellarmine, Jason Krack (1994) Jason Krack (1992-95) STOLEN BASES Todd Deweese (4) vs. Savanna March 14, 1990 Todd Deweese (1989) Matt Vince (1992-94) WALKS Eight Players with (3) Each in Mark Larue (1986) Keith Ayres (1985-88) | 7 7 7 10 -St. Louis, April 27, 1984 14 2) 31 April 27, 1984 64 199 ah State 35 86 | BEST E Season: Career: FIELD PUTOU Game: Season: Career: ASSIST Game: Season: Career: USI TE HITTIN INNING Most Hi 28 vs Most Cc 13 vs 13 vs Most Ri | Damon Brown (1991) Damon Brown (1991-93) ARNED RUN AVERAGE Dave Sensenbrenner (1979) John Warner (1972-75) ING TS Jason Krack (19) vs. Northern April 23, 1994 Jason Krack (1994) Brian Maurer (1990-93) S Tom Drake (7) vs. Bellarmine Tom Drake (1989) Tom Drake (1989) Tom Drake (1989-92) CAM RECORDS G AND GAME: ts in a Game St. Joseph's (4-24-93) Insecutive Batters to Reach | 6-0, 1.000 15-1, .938 1.36 2.65 Kentucky, 485 1618 , April 24, 1992 140 451 | YEAR 1971 1972 1973 1974 1975 1976 1977 1978 1979! 1980 1981 1982 1983!/* 1984 1985* 1986 1987 1988 1989! 1990 1991 1992!# 1993!#* 1994! 1995 TOTAL !NCAA *GLVC | RECORD 8 - 7 10 - 14 5 - 17 18 - 19 8 - 23 13 - 34 21 - 20 15 - 12 19 - 10 25 - 13 22 - 23 17 - 30 16 - 18 13 - 10 21 - 17 23 - 29 17 - 22 23 - 25 30 - 21 25 - 22 32 - 21 40 - 19 41 - 12 36 - 19 29 - 23 Tournament Bi Tournament Coll | BA .304 .241 .225 .271 .229 .243 .272 .322 .299 .310 .297 .275 .298 .322 .333 .309 .296 .309 .302 .298 .307 .325 .333 .303 .338 .303 .338 .303 | E.R.A. 4.92 3.36 4.83 4.39 5.19 5.41 3.51 6.13 2.70 3.35 4.06 5.93 5.36 8.36 4.45 6.66 5.64 5.30 5.10 5.48 4.51 4.06 3.89 4.47 | .533 .417 .227 .486 .258 .277 .512 .555 .655 .658 .489 .333 .471 .565 .552 .442 .436 .480 .588 .521 .602 .678 .774 |
| Game: Season Career: MOST Game: Season Career: MOST Game: Season Career: MOST Game: Season Career: PITC | Matt Vince (2) vs. St. Joseph's Tom Drake (1992) Jeff Schulz (1983) Dave Weaver (1981-84) HOME RUNS Dennis Humphrey (3) vs. UMApril 14, 1992 Van Hook (3) vs. Bellarmine, Kevin Brown (1993) Dennis Humphrey (1988-1992) RUNS BATTED IN Van Hook (8) vs. Bellarmine, Jason Krack (1994) Jason Krack (1992-95) STOLEN BASES Todd Deweese (4) vs. Savanna March 14, 1990 Todd Deweese (1989) Matt Vince (1992-94) WALKS Eight Players with (3) Each in Mark Larue (1986) Keith Ayres (1985-88) | 7 7 7 10 -St. Louis, April 27, 1984 14 2) 31 April 27, 1984 64 199 ah State 35 86 | BEST E Season: Career: FIELD PUTOU Game: Season: Career: ASSIST Game: Season: Career: USI TE HITTIN INNING Most Hi 28 vs Most Cc 13 vs 13 vs Most Ri 23 vs | Damon Brown (1991) Damon Brown (1991-93) ARNED RUN AVERAGE Dave Sensenbrenner (1979) John Warner (1972-75) ING TS Jason Krack (19) vs. Northerm April 23, 1994 Jason Krack (1994) Brian Maurer (1990-93) S Tom Drake (7) vs. Bellarmine Tom Drake (1989) Tom Drake (1989) Tom Drake (1989-92) CAM RECORDS G G AND GAME: ts in a Game . St. Joseph's (4-24-93) . Insecutive Batters to Reach Batters to | 6-0, 1.000 15-1, .938 1.36 2.65 Kentucky, 485 1618 , April 24, 1992 140 451 | YEAR 1971 1972 1973 1974 1975 1976 1977 1978 1979! 1980 1981 1982 1983!/* 1984 1985* 1986 1987 1988 1989! 1990 1991 1992!# 1993!#* 1994! 1995 TOTAL !NCAA *GLVC | RECORD 8 - 7 10 - 14 5 - 17 18 - 19 8 - 23 13 - 34 21 - 20 15 - 12 19 - 10 25 - 13 22 - 23 17 - 30 16 - 18 13 - 10 21 - 17 23 - 29 17 - 22 23 - 25 30 - 21 25 - 22 32 - 21 40 - 19 41 - 12 36 - 19 29 - 23 527-480 Tournament Bi | BA .304 .241 .225 .271 .229 .243 .272 .322 .299 .310 .297 .275 .298 .322 .333 .309 .296 .309 .302 .298 .307 .325 .333 .303 .338 .303 .338 .303 | E.R.A. 4.92 3.36 4.83 4.39 5.19 5.41 3.51 6.13 2.70 3.35 4.06 5.93 5.36 8.36 4.45 6.66 5.64 5.30 5.10 5.48 4.51 4.06 3.89 4.47 | .533 .417 .227 .486 .258 .277 .512 .555 .655 .658 .489 .333 .471 .565 .552 .442 .436 .480 .588 .521 .602 .678 .774 |
| Game: Season Career: MOST Game: Season Career: MOST Game: Season Career: MOST Game: Season Career: PITC | Matt Vince (2) vs. St. Joseph's Tom Drake (1992) Jeff Schulz (1983) Dave Weaver (1981-84) HOME RUNS Dennis Humphrey (3) vs. UMApril 14, 1992 Van Hook (3) vs. Bellarmine, Kevin Brown (1993) Dennis Humphrey (1988-1992) RUNS BATTED IN Van Hook (8) vs. Bellarmine, Jason Krack (1994) Jason Krack (1992-95) STOLEN BASES Todd Deweese (4) vs. Savanna March 14, 1990 Todd Deweese (1989) Matt Vince (1992-94) WALKS Eight Players with (3) Each in Mark Larue (1986) Keith Ayres (1985-88) | 7 7 7 10 -St. Louis, April 27, 1984 14 2) 31 April 27, 1984 64 199 ah State 35 86 a a Game 45 131 | BEST E Season: Career: FIELD PUTOU Game: Season: Career: ASSIST Game: Season: Career: USI TE HITTIN INNING Most Hi 28 vs Most CC 13 vs 13 vs Most RI 23 vs Most RI | Damon Brown (1991) Damon Brown (1991-93) ARNED RUN AVERAGE Dave Sensenbrenner (1979) John Warner (1972-75) ING TS Jason Krack (19) vs. Northern April 23, 1994 Jason Krack (1994) Brian Maurer (1990-93) S Tom Drake (1989) Tom Drake (1989) Tom Drake (1989-92) CAM RECORDS G AND GAME: ts in a Game . St. Joseph's (4-24-93) msecutive Batters to Reach Batters to | 6-0, 1.000 15-1, .938 1.36 2.65 Kentucky, 485 1618 , April 24, 1992 140 451 | YEAR 1971 1972 1973 1974 1975 1976 1977 1978 1979! 1980 1981 1982 1983!/* 1984 1985* 1986 1987 1988 1989! 1990 1991 1992!# 1993!#* 1994! 1995 TOTAL !NCAA *GLVC | RECORD 8 - 7 10 - 14 5 - 17 18 - 19 8 - 23 13 - 34 21 - 20 15 - 12 19 - 10 25 - 13 22 - 23 17 - 30 16 - 18 13 - 10 21 - 17 23 - 29 17 - 22 23 - 25 30 - 21 25 - 22 32 - 21 40 - 19 41 - 12 36 - 19 29 - 23 Tournament Bi Tournament Coll | BA .304 .241 .225 .271 .229 .243 .272 .322 .299 .310 .297 .275 .298 .322 .333 .309 .296 .309 .302 .298 .307 .325 .333 .303 .338 .303 .338 .303 | E.R.A. 4.92 3.36 4.83 4.39 5.19 5.41 3.51 6.13 2.70 3.35 4.06 5.93 5.36 8.36 4.45 6.66 5.64 5.30 5.10 5.48 4.51 4.06 3.89 4.47 | .533 .417 .227 .486 .258 .277 .512 .555 .655 .658 .489 .333 .471 .565 .552 .442 .436 .480 .588 .521 .602 .678 .774 |
| Game: Season Career: MOST Game: Season Career: | Matt Vince (2) vs. St. Joseph's Tom Drake (1992) Jeff Schulz (1983) Dave Weaver (1981-84) HOME RUNS Dennis Humphrey (3) vs. UMApril 14, 1992 Van Hook (3) vs. Bellarmine, Kevin Brown (1993) Dennis Humphrey (1988-1992) RUNS BATTED IN Van Hook (8) vs. Bellarmine, Jason Krack (1994) Jason Krack (1994) Jason Krack (1992-95) STOLEN BASES Todd Deweese (4) vs. Savannamarch 14, 1990 Todd Deweese (1989) Matt Vince (1992-94) WALKS Eight Players with (3) Each in Mark Larue (1986) Keith Ayres (1985-88) HING INNINGS PITCHED Todd Krapf (11.1 Innings) vs. Sapril 21, 1990 | 7 7 7 10 -St. Louis, April 27, 1984 14 2) 31 April 27, 1984 64 199 ah State 35 86 a a Game 45 131 | BEST E Season: Career: FIELD PUTOU Game: Season: Career: ASSIST Game: Season: Career: USI TE HITTIN INNING Most Hi 28 vs Most Cc 13 vs 13 vs Most RI 23 vs Most RI 28 vs | Damon Brown (1991) Damon Brown (1991-93) ARNED RUN AVERAGE Dave Sensenbrenner (1979) John Warner (1972-75) ING TS Jason Krack (19) vs. Northern April 23, 1994 Jason Krack (1994) Brian Maurer (1990-93) S Tom Drake (1989) Tom Drake (1989) Tom Drake (1989-92) CAM RECORDS G G G AND GAME: ts in a Game . St. Joseph's (4-24-93) msecutive Batters to Reach Battle Composition of the compositio | 6-0, 1.000 15-1, .938 1.36 2.65 Kentucky, 485 1618 , April 24, 1992 140 451 | YEAR 1971 1972 1973 1974 1975 1976 1977 1978 1979! 1980 1981 1982 1983!/* 1984 1985* 1986 1987 1988 1989! 1990 1991 1992!# 1993!#* 1994! 1995 TOTAL !NCAA *GLVC | RECORD 8 - 7 10 - 14 5 - 17 18 - 19 8 - 23 13 - 34 21 - 20 15 - 12 19 - 10 25 - 13 22 - 23 17 - 30 16 - 18 13 - 10 21 - 17 23 - 29 17 - 22 23 - 25 30 - 21 25 - 22 32 - 21 40 - 19 41 - 12 36 - 19 29 - 23 Tournament Bi Tournament Coll | BA .304 .241 .225 .271 .229 .243 .272 .322 .299 .310 .297 .275 .298 .322 .333 .309 .296 .309 .302 .298 .307 .325 .333 .303 .338 .303 .338 .303 | E.R.A. 4.92 3.36 4.83 4.39 5.19 5.41 3.51 6.13 2.70 3.35 4.06 5.93 5.36 8.36 4.45 6.66 5.64 5.30 5.10 5.48 4.51 4.06 3.89 4.47 | .533 .417 .227 .486 .258 .277 .512 .555 .655 .658 .489 .333 .471 .565 .552 .442 .436 .480 .588 .521 .602 .678 .774 |
| Game: Season Career: MOST Game: Season Career: | Matt Vince (2) vs. St. Joseph's Tom Drake (1992) Jeff Schulz (1983) Dave Weaver (1981-84) HOME RUNS Dennis Humphrey (3) vs. UMAPII 14, 1992 Van Hook (3) vs. Bellarmine, Kevin Brown (1993) Dennis Humphrey (1988-1992) RUNS BATTED IN Van Hook (8) vs. Bellarmine, Jason Krack (1994) Jason Krack (1994) Jason Krack (1992-95) STOLEN BASES Todd Deweese (4) vs. SavannaMarch 14, 1990 Todd Deweese (1989) Matt Vince (1992-94) WALKS Eight Players with (3) Each in Mark Larue (1986) Keith Ayres (1985-88) HING INNINGS PITCHED Todd Krapf (11.1 Innings) vs. S. | 7 7 7 10 -St. Louis, April 27, 1984 14 2) 31 April 27, 1984 64 199 ah State 35 86 a a Game 45 131 | BEST E Season: Career: FIELD PUTOU Game: Season: Career: ASSIST Game: Season: Career: USI TE HITTIN INNING Most Hi 28 vs Most Cc 13 vs 13 vs Most RI 23 vs Most RI 28 vs | Damon Brown (1991) Damon Brown (1991-93) ARNED RUN AVERAGE Dave Sensenbrenner (1979) John Warner (1972-75) ING TS Jason Krack (19) vs. Northern April 23, 1994 Jason Krack (1994) Brian Maurer (1990-93) S Tom Drake (1989) Tom Drake (1989) Tom Drake (1989-92) CAM RECORDS G AND GAME: ts in a Game . St. Joseph's (4-24-93) msecutive Batters to Reach Batters to | 6-0, 1.000 15-1, .938 1.36 2.65 Kentucky, 485 1618 , April 24, 1992 140 451 | YEAR 1971 1972 1973 1974 1975 1976 1977 1978 1979! 1980 1981 1982 1983!/* 1984 1985* 1986 1987 1988 1989! 1990 1991 1992!# 1993!#* 1994! 1995 TOTAL !NCAA *GLVC | RECORD 8 - 7 10 - 14 5 - 17 18 - 19 8 - 23 13 - 34 21 - 20 15 - 12 19 - 10 25 - 13 22 - 23 17 - 30 16 - 18 13 - 10 21 - 17 23 - 29 17 - 22 23 - 25 30 - 21 25 - 22 32 - 21 40 - 19 41 - 12 36 - 19 29 - 23 Tournament Bi Tournament Coll | BA .304 .241 .225 .271 .229 .243 .272 .322 .299 .310 .297 .275 .298 .322 .333 .309 .296 .309 .302 .298 .307 .325 .333 .303 .338 .303 .338 .303 | E.R.A. 4.92 3.36 4.83 4.39 5.19 5.41 3.51 6.13 2.70 3.35 4.06 5.93 5.36 8.36 4.45 6.66 5.64 5.30 5.10 5.48 4.51 4.06 3.89 4.47 | .533 .417 .227 .486 .258 .277 .512 .555 .655 .658 .489 .333 .471 .565 .552 .442 .436 .480 .588 .521 .602 .678 .774 |

Career: Todd Niemeier (1992-95)

298.0

SCREAMING EAGLES HONOR ROLL

| ATT | ANT | DIC | ANIC |
|------|-------|------|------|
| ALL- | AIVII | SKIC | ANS |

1995

1991 Dennis Humphrey (Preseason) 1992 Matt Vince (3rd Team) 1993 Matt Vince (Preseason) Kevin Brown (1st Team) Mike Fetscher (3rd Team)

1994 Kevin Brown (Preseason and 3rd Team) Mike Fetscher (Preseason adn 3rd Team) Todd Niemeier (Preseason)

Jason Krack (Preseason) Matt Vince (Preseason) Mike Fetscher (Preseason) Todd Niemeier (Preseason)

ALL-NORTH CENTRAL REGION

1990 Dennis Humphrey (1st Team)
1991 Benny Shackelford (1st Team)
Dennis Humphrey (1st Team)
1992 Matt Vince (1st Team)
Brian Maurer (2nd Team)
Tom Drake (2nd Team)
Todd Niemeier (2nd Team)
Mike Fetscher (1st Team)
Jason Krack (1st Team)
Todd Niemeier (1st Team)
Verin Branne (1st Team)

Todd Niemeier (1st Team)
Kevin Brown (1st Team)
Mike Fetscher (1st Team)
Todd Niemeirer (1st Team)
Jason Krack (2nd Team)
Greg Orr (2nd Team)
Matt Vince (2nd Team)
Andy Hoffman (1st Team)

NCAA ALL-NORTH CENTRAL REGIONAL TOURNAMENT

1989 Todd Deweese, Roger Huebner 1992 Tom Drake, Dennis Humphrey, Jason Krack, Blake Krueger, Brian Maurer, Matt Vince 1993 Kevin Brown, Jason Krack

1994 Kevin Brown, Jason Krack, Stu Sheets,

GLVC COACH OF THE YEAR

Larry Shown, 1983 Gary Redman, 1993

ALL-GLVC

Jeff Schultz

 Kirk Taylor
 Steve Culvert

 1984 Greg Hobgood

 Dave Weaver

 1985 Kirk Taylor

 Rob May
 Dale Crossfield

 1986 Jeff Embrey

 Richie Johnson

1987 Patrick Crews

Ed Waters 1989 Jason Stamm Roger Huebner

Mike McDonough
1990 Dennis Humphrey
Steve Spahn

Steve Spahn
Benny Shackelford

1991 Tom Drake
Benny Shackelford
Dennis Humphrey

1992 Damon Brown (Honorable Mention)

Tom Drake

Dennis Humphrey (Honorable Mention)

Jason Krack (Honorable Mention)

Brian Maurer Todd Niemeier

Barry Strauser (Honorable Mention)

Matt Vince

1993 Kevin Brown (1st Team) Mike Fetscher (1st Team) Brian Maurer (2nd Team) Barry Strauser (2nd Team)

Matt Vince (2nd Team) Todd Niemeier (2nd Team)


1994 Kevin Brown (1st Team and Player of the Year)

Greg Orr (1st Team)
Todd Niemeier (1st Team)
Mike Fetscher (2nd Team)
Jason Krack (2nd Team)
Barry Strauser (2nd Team)
1995-Andy Hoffman (1st Team)
Mike Fetscher (1st Team)
Jason Krack (1st Team)
Todd Niemeier (2nd Team)
Jason Engelbrecht (2nd Team)

Eagles in the Pros

Jeff Schultz—Royals, Cubs, Pirates Dave Sensenbrenner—Giants Glenn Ray—Royals Kevin Brown—Rangers Todd Niemeier—Mariners Jason Krack—Richmond*

The pros workout at USI. Todd Niemeier (seated) of the Seattle Mariners; (L-R) Kevin Brown of the Texas Rangers and Jason Krack of the Richmond Roosters.



1996 BASEBALL OPPONENTS

INDIANA UNIVERSITY/PURDUE UNIVERSITY AT INDIANAPOLIS

LOCATION: Indianapolis, Ind. **NICKNAME:** Metros **AFFILIATION: NCAA II HEAD COACH:** Brett Shambaugh

1995 RECORD: 4-54

LAST MEETING: 1995 (USI-10, IUPUI-2)

1996 DATES: March 1 at USI

April 9 at Indianapolis, Ind.

SPRING TRIP

WEST GEORGIA COLLEGE

LOCATION: Carrollton, Ga. **NICKNAME:** Braves **AFFILIATION: 8,200**

HEAD COACH: David Fowlkes

1995 RECORD: 27-20

LAST MEETING: 1994 (WGC-4, USI-1) 1996 DATES: March 3 & 4 at Carrollton, Ga.

AUGUSTA COLLEGE LOCATION: Augusta, Ga. **AFFILIATION: NCAA II**

HEAD COACH: Skip Fite

1995 RECORD: LAST MEETING: 1996 DATE:

UNIVERSITY OF SOUTH CAROLINA-

LOCATION: Aiken, S.C. **NICKNAME:** Pacers **AFFILIATION: NCAA II HEAD COACH:** Gary Gilmore

1995 RECORD: 34-24

LAST MEETING: 1995 (USI-10, USCA-5) 1996 DATES: March 5 & 6 at Aiken, S.C.

COLUMBUS COLLEGE LOCATION: Columbus, Ga.

NICKNAME: Cougars **AFFILIATION: NCAA II HEAD COACH:** Chip Reese

1995 RECORD: 39-21

LAST MEETING: 1995 (CC-15, USI-10) 1996 DATE: March 8 & 9 at Columbus, Ga.

INDIANA UNIVERSITY SOUTHEAST

LOCATION: New Albany, Ind. **NICKNAME:** Grenadiers **AFFILIATION: NAIA HEAD COACH: Rick Parr** 1995 RECORD: 30-24-1

LAST MEETING: 1995 (USI-6, IUS-0) 1996 DATES: March 19 at New Albany, Ind.

April 16 at USI

GRAND VALLEY STATE UNIVERSITY

LOCATION: Allendale, Mich.

NICKNAME: Lakers

HEAD COACH: Andy Chopp

1995 RECORD: 21-30

LAST MEETING: 1994 (USI-7, GVSU-6)

1996 DATE: March 14 at USI

MURRAY STATE UNIVERSITY

LOCATION: Murray, Ky. **AFFILIATION: NCAA I HEAD COACH:** Mike Thieke

1995 RECORD: 28-21

LAST MEETING: 1995 (MSU-13, USI-12)

1996 DATE: April 2 at Murray, Ky.

MCKENDREE COLLEGE

LOCATION: Lebanon, Ill. **NICKNAME:** Bearcats **AFFILIATION: NAIA HEAD COACH:** Dennis Pieper

1995 RECORD: 15-31

LAST MEETING: 1995 (USI-5, MC-3)

1996 DATE: April 23 at USI

MISSOURI BAPTIST UNIVERSITY

LOCATION: St. Louis, Mo. **NICKNAME:** Spartans **AFFILIATION:** NCAA II **HEAD COACH:** Andy Carter 1995 RECORD: 30-19

LAST MEETING: 1979 (USI-7, MBU-1)

1996 DATE: April 6 at USI

April 18 at St. Louis, Mo.

XAVIER UNIVERSITY

LOCATION: Cincinnati, Ohio NICKNAME: Muskateers **AFFILIATION:** NCAA I **HEAD COACH:** John Morrey

1995 RECORD: 28-30

LAST MEETING: 1986 (Xavier-3, USI-0) 1996 DATE: May 4 & 5 at Cincinnati, Ohio

GREAT LAKES VALLEY CONFERENCE

OUINCY UNIVERSITY

LOCATION: Quincy, Ill. NICKNAME: Hawks **AFFILIATION: NCAA II HEAD COACH:** Pat Atwell 1995 RECORD: 31-23

LAST MEETING: 1995 (Quincy-7, USI-6)

1996 DATE: March 20 at USI April 13 at Ouincy, Ill.

LEWIS UNIVERSITY

LOCATION: Romeoville, Ill. **NICKNAME:** Flyers **AFFILIATION: NCAA II HEAD COACH:** Irish O'Reilly 1995 RECORD: 38-22

LAST MEETING: 1995 (Lewis-7, USI-4) 1996 DATE: April 14 at Romeoville, Ill.

ST. JOSEPH'S COLLEGE

LOCATION: Rensselaer, Ind.

NICKNAME: Pumas **AFFILIATION: NCAA II HEAD COACH:** Mike Moyzis 1995 RECORD: 38-16-2

LAST MEETING: 1995 (USI-12, SJC-6) 1996 DATE: March 31 in Rensselaer, Ind. NORTHERN KENTUCKY UNIVERSITY

LOCATION: Highland Heights, Ky.

NICKNAME: Norse **AFFILIATION:** NCAA II **HEAD COACH:** Bill Aker 1995 RECORD: 25-19

LAST MEETING: 1995 (USI-18, NKU-15)

1996 DATE: April 21 at USI

UNIVERSITY OF INDIANAPOLIS

LOCATION: Indianapolis, Ind. **NICKNAME:** Greyhounds **AFFILIATION: NCAA II HEAD COACH:** Gary Vaught 1995 RECORD: 19-35-1

LAST MEETING: 1995 (USI-11, UI-4)

1996 DATE: March 23 at USI

INDIANA UNIVERSITY/PURDUE

UNIVERSITY AT FT. WAYNE

LOCATION: Ft. Wayne, Ind. **NICKNAME:** Mastodons **AFFILIATION: NCAA II HEAD COACH:** Tom Muth 1995 RECORD: 22-18

LAST MEETING: 1995 (IPFW-15, USI-12)

1996 DATE: March 17 at USI

BELLARMINE COLLEGE

LOCATION: Louisville, Ky. **NICKNAME:** Knights AFFILIATION: NCAA II **HEAD COACH:** Steve Kaufman

1995 RECORD: 16-24

LAST MEETING: 1995 (BC-9, USI-2) 1996 DATE: March 27 at Louisville, Ky.

April 5 at Bellarmine

KENTUCKY WESLEYAN COLLEGE

LOCATION: Owensboro, Ky. **NICKNAME:** Panthers **AFFILIATION: NCAA II HEAD COACH:** Ron Clark 1995 RECORD: 14-17

LAST MEETING: 1995 (USI-18, KWC-4) 1996 DATES: April 3 at Owensboro, Ky.

April 10 at USI

SOUTHERN ILLINOIS UNIVERSITY

AT EDWARDSVILLE

LOCATION: Edwardsville, Ill. **NICKNAME:** Cougars **AFFILIATION: NCAA II HEAD COACH:** Gary Collins

1995 RECORD: 30-14-1

LAST MEETING: 1995 (SIUE-5, USI-3) 1996 DATES: March 16 at Edwardsville, Ill.

April 20 at USI

UNIVERSITY OF WISCONSIN-PARKSIDE

LOCATION: Kenosha, Wis. **NICKNAME:** Rangers **AFFILIATION: NCAA II HEAD COACH:** Craig Kelty 1995 RECORD: 18-19-1

LAST MEETING: 1995 (USI-10, UWP-5) 1996 DATE: March 30 at Kenosha, Wis.

LAHANIS CLEANERS

FAMILY OPERATED SINCE 1924

COMPARE OUR PRICES!



SLACKS

• BLAZERS

Reg. 3.05

WEDNESDAY • LAUNDERED

SHIRTS (ON HANGERS)

Reg. 1.15

THURSDAY • PLAIN

DRESSES

Reg. 6.25

Specializing in Wedding Gown Preservation Same Day Service • Pick Up & Delivery

1128 CHESTNUT 422-0311 6:30 AM-6 PM/SAT, 9-2

4918 BELLEMEADE 473-2404 7 AM-6:30 PM/SAT, 8:30-2:30

The USI Baseball Team would like to thank the following people and companies for donations of time or material to support the program.

> DARRYL ADLER/ADLER EXCAVATING ALTSTADT OFFICE CITY BUD BAYLOR/BAYLOR HEATING AND AIR CONDITIONING INC. REX BRADLEY/HILLERICH AND BRADSBY CO. BOB BREZETTE/PEPSI COLA GENERAL BOTTLERS **KEVIN BROWN**

SANDI CHASE/DEACONESS EMERGENCY STAFF EDDIE GEIS BARBER AND BEAUTY SHOP ROGER GRIFFIN/HILTI INC.

JIM HOFFMAN/HOFFMAN PLUMBING CO. ROBBIE KENT/KENNY KENT CHEVROLET MAZDA VOLVO GEO

BUCK MARTIN PRECISION PIPING AND MECHANICAL INC. BOB SCHUCKER/SCHUKER'S IRON WORKS INC.

DARRELL SPARKS GENE STEINKAMP/EMERALD TURF FARM RUSS WOOSLEY/MULZER CRUSHED STONE Count On
Quality
Customer
Service

from

SIGE

The Energy Company.

Good Luck Baseball Eagles

from

FRAMES BUILT BY BIPPUS 200 Cherry St. Evansville, IN 47713

422-3899

A.G. Edwards
supports the
Baseball Eagles
and wishes them a successful
'96 season
COTEANI

ULUWUIUS
INVESTMENTS SINCE 1887

Stocks •Bonds •Mutual Funds •Annuities
 •Educational Savings Program
 •Retirement and Financial Planning
 •Portfolio Reviews

GARY D. JONES VICE PRESIDENT - INVESTMENTS EASTLAND EXECUTIVE PARK 4424 VOGEL ROAD

VANSVILLE, IN 47715 (812) 473-58

(812) 473-5879 TOLL FREE: 800-444-5879

"Casino Nights"

P.O. Box 6411 Evansville, IN 47719

(812) 424-8924



ABOUT THE UNIVERSITY

The University of Southern Indiana, established in 1965, is a comprehensive public university with a Board of Trustees appointed by the Governor of Indiana. The University offers more than 60 majors through the schools of Business, Education and Human Services, Liberal Arts, Nursing and Health Professions, and Science and Engineering Technology and is authorized to confer degrees through the master's level.

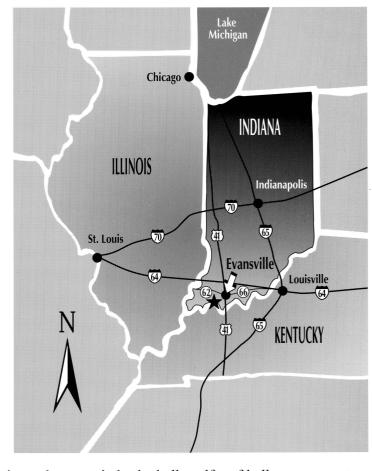
The University serves more than 7,600 students annually in credit programs and an equal number of students in noncredit and community service programs. To date there are more than 12,000 degree recipients.


The University has been developed according to a master plan and is located on a 300-acre campus near Evansville, Ind. a metropolitan area of 279,000, which serves as the fine arts, cultural, commercial, and health-care center for the tri-state area. The University strives to be accessible and responsive to regional and state educational needs.

The University has eight major classroom buildings and student housing for 1,500 students.

USI sponsors 13 intercollegiate sports—men's


baseball, basketball, cross country, golf soccer, and tennis; and women's basketball, golf, softball, cross country, volleyball, and tennis—in the Great Lakes Valley Conference of the NCAA Division II. The newest and the 13th varsity sport, women's soccer, will be added in the fall of 1996.





Kenny Kent Horthside Coming Through!

Kenny Kent, the name you've always known for great values and low prices is coming through again!



The USI Screaming Eagles and Kenny Kent... years of tradition. Kenny Kent Chevrolet, Mazda, Volvo, Trucks & Custom Vans. New and Used vehicles from the Tri-States largest. Kent Kent Northside... Coming Through for you!



Where The Corvette Sits High In The Sky!

Corner of Division and Heidelbach • 423-6441